Southwestern Area Workforce Development Board

Monitoring / Performance Committee Meeting Agenda

Virtual Meeting via Zoom or Phone

To join the meeting by phone, dial: (346) 248-7799, then enter Meeting ID: 849 1550 5213

To join the meeting online via Zoom, go to: https://us02web.zoom.us/j/84915505213

Monday, May 9, 2022, at 10:00 a.m. (MDT)

Ms. Kim Skinner—Chair Mr. Anton Salome—Vice-Chair

- I. Call to Order
- II. Welcome and Introductions
- III. Roll Call and Abstentions
- IV. *Public Comment (3-Minute Limit)
- V. Approval of Agenda
- VI. Reports, Discussion, and Recommendations
 - a. Approval of April 21, 2022, Special Meeting Summary pg 3
 - b. Service Provider Contract Deliverables pg 5
 - c. Service Provider Contract Indicators pg 10
 - d. Technical Assistance and Training pg 77
- VII. Member Input
- VIII. **Public Comment (3-Minute Limit)
- IX. Next Meeting
- X. Adjournment

*Public comments can be emailed to publiccomments@sccog-nm.com before May 9, 2022, at 10:00 a.m. (MDT). All public comments will be read at the meeting in the order received.

**Public comments may also be emailed during the meeting to publiccomments@sccog-nm.com. All public comments will be read at the meeting in the order received.



Reports, Discussion, and Recommendations

DRAFT MEETING SUMMARY

Meeting	:	Special Monitoring / Performance Committee
Date and time	:	April 21, 2022, at 2:00 p.m.
Location of Meeting	:	Virtual via Zoom or Phone To join the meeting by phone, dial: (346) 248-7799, then enter Meeting ID: 869 0312 4966 Or to join the meeting online via Zoom, go to: https://us02web.zoom.us/j/86903124966 .
Chairperson	:	Kim Skinner
Members Attending	:	Present: Kim Skinner, Marlene Thomas-Herrera, Gary Whitehead, Susana Santillan Absent: Antón Salome Staff: Jay Armijo, Skylar Arnold, Glory Juarez, Angela Longovia, Diana Luchini, Sabrina Scott, Krisye Shook, Jaymi Simms
Guests in Attendance	i	Concha Cordova, Natasha Mackey, Marissa Molano, Marcos Peña, Leslie Schroeder
Summary submitted by/Signature	:	Sabrina Scott, Administrative Specialist
Next Meeting	:	May 9, 2022, at 10:00 a.m.

#	Agenda Item	Summary			
1.	Call to order	Ms. Skinner called the meeting to order at 2:01 p.m.			
2.	Welcome and Introductions	As. Skinner welcomed all attendees and asked for introductions.			
3.	Roll Call & Abstentions	Ms. Scott called roll. There were no abstentions			
4.	*Public Comment	As. Scott stated that Natasha Mackey signed up for public comment. Ms. Mackey ntroduced herself as the new Center Director for the Roswell Job Corps Center. She explained that Job Corps helps students get training, certification, and job lacements. She provided her contact information.			
5.	Approval of Agenda	Ms. Santillan made a motion to approve the agenda, seconded by Ms. Thomas-Herrera. Motion passed. The roll call vote was as follows: • Ms. Skinner – Yes • Ms. Santillan – Yes • Ms. Thomas-Herrera – Yes			
6.	Discussion or motion for Recommendation Items	 Approval of the February 28, 2022, Meeting Summary Ms. Santillan made a motion to approve the summary, seconded by Ms. Thomas Herrera. Motion passed. The roll call vote was as follows: Ms. Skinner – Yes Ms. Santillan – Yes Ms. Thomas-Herrera – Yes Work Session: Administrative Entity Monitoring Review Ms. Juarez went through each item listed on the Monitoring Guide with occasional input from staff and addressed questions from the Committee. Mr. Whitehead joined the meeting at 2:30 p.m. Under Administrative Organizational Development & Staff Support, Mr. Whitehead asked Mr. Armijo to expand on the training and support the Department of Workforce 			

#	Agenda Item	Summary
		Solutions provided to help Ms. Juarez transition as the new WIOA Administrator. Mr. Armijo stated that DWS Liaison, Ms. Garcia-Tenorio, and other people had left DWS, making the transition challenging. Everyone else in the department has been doing whatever they could to help, and they created the mentorship program. WIOA Wednesday has done a lot to help smooth things out. Under Policy Development & Education, Ms. Skinner asked Mr. Whitehead to speak about the Four-Year Plan because he is Chair of the Planning Committee. Mr. Whitehead said there was plenty of work and support from the AE and communication with the State in developing and completing the Four-Year Plan. At the close of Ms. Juarez's presentation, Ms. Skinner asked the Committee if there was anything they wanted to address and if anyone needed any additional documents. There were no requests. Ms. Thomas-Herrera commented this was a lengthy report and asked if this monitoring would be conducted once a year. Ms. Skinner said yes, we would only be doing this once a year. Mr. Whitehead shared several comments, including the benefits of contracting with the South Central Council of Governments, such as contracting directly with a government agency does not require an RFP process. A government agency brings assets to the table that outside organizations cannot. He also stated that USDOL and the State have regulations that the AE must follow, and audits have shown the AE is compliant. He feels that annual monitoring as lengthy as today's is not necessary. For the next steps in the process, Mr. Armijo suggested the committee members complete the Monitoring Tool with any questions, concerns, and comments, and submit them to Ms. Juarez, and they will be consolidated into a single document. Staff will do a presentation at the next regular board meeting. Mr. Whitehead proposed a recommendation on the monitoring process, tying it to a Four-Year Plan. He suggested an in-depth audit of the AE every four years, just as they would for an RFP process. Mr. Armi
7.	Member Input	No Member Input
8.	**Public Comment	No public comment
9.	Next Regular Meeting	Monday, May 9, 2022, at 10:00 a.m.
10.	Adjournment	Ms. Skinner adjourned the meeting at 3:43 p.m.

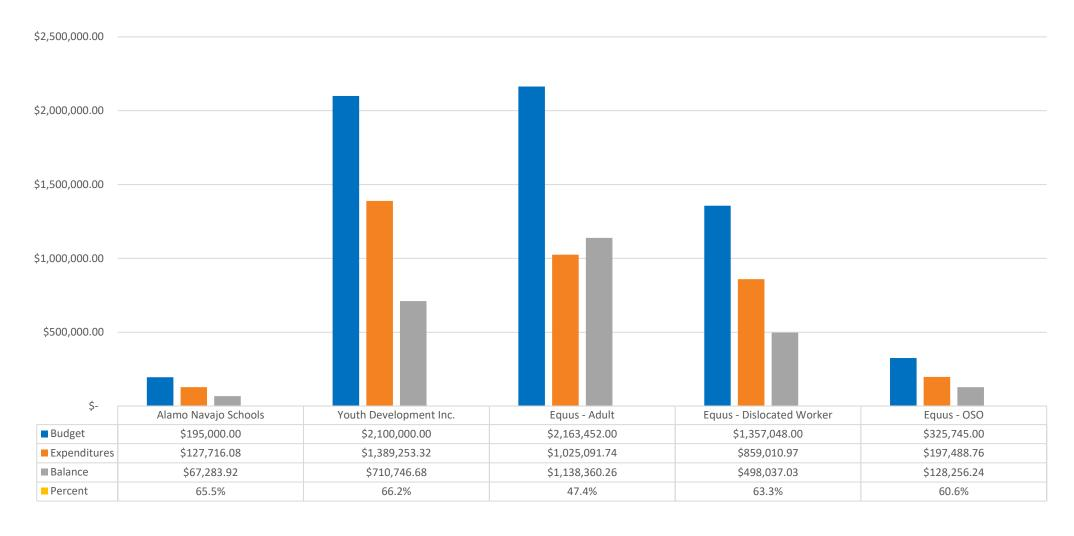
Attested:	Date	



Service Provider Contract Deliverables: Ms. Arnold Ms. Cordova

PY21 Service Provider Budget and Expenditures

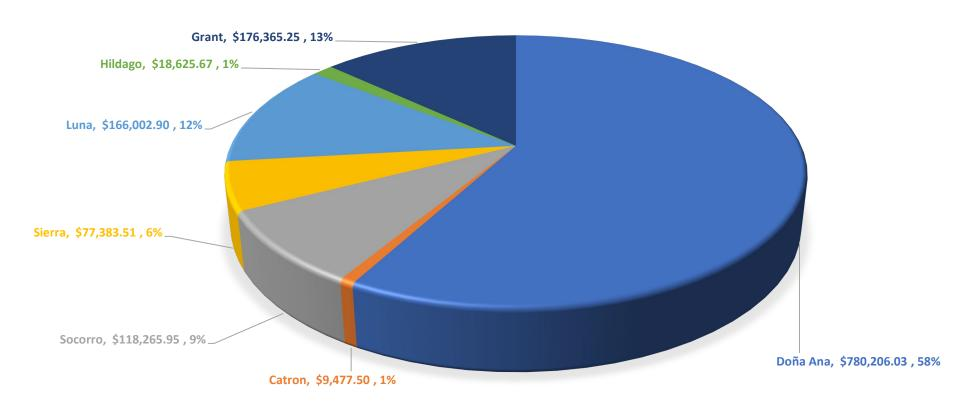
July 1, 2021 - March 31, 2022





WIOA ADULT & DISLOCATED WORKER PARTICIPANT TRAINING OBLIGATIONS BY COUNTY

Southwestern Workforce Development Area July 1, 2021 - March 31, 2022 Total Obligations \$1,346,326.81



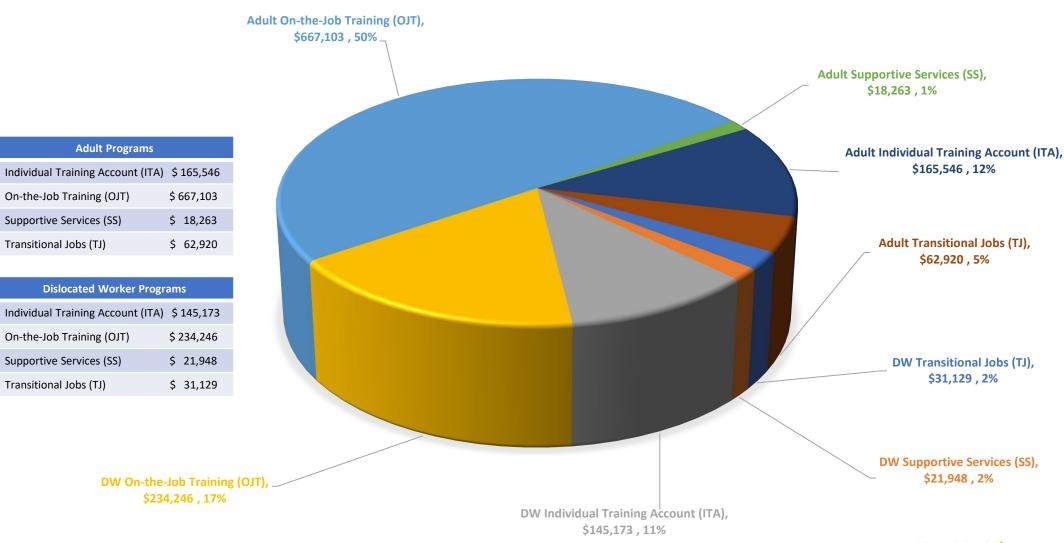
Catron	\$ 9,477.50	Hidalgo	\$ 18,625.67	Socorro \$ 118,265.95
Doña Ana	\$ 780,206.03	Luna	\$ 166,002.90	
Grant	\$ 176,365.25	Sierra	\$ 77,383.51	TOTAL \$1,346,326.81



Connecting EMPLOYERS STOB S

WIOA ADULT & DISLOCATED WORKER PARTICIPANT TRAINING OBLIGATIONS BY PROGRAM

July 1, 2021 - March 31, 2022 Total Obligations \$1,346,326.81



WIOA Title I-financially assisted programs and activities are an Equal Opportunity Employer/Program. Auxiliary aids and services are available upon request to individuals with disabilities. Relay New Mexico: 711 (Voice) or 1-800-659-8331 (TTY). FUNDED BY THE U.S. DEPARTMENT OF LABOR

New Mexico Workforce Connection

YDI Performance Activities Report

Progress Report – Contract Performance Activities Schedule

Youth Development, Inc. – Program Year 2021

3rd Quarter (January 1, 2022, through March 31, 2022.)

PY 21 - WIOA Youth Program - YDI	January	January	February	February	March	March
Number of staff vacancies filled (list vacancies)		0		1		1
Staff support supervisors reviews (Daily Support)	130	130	130	75	130	109
Trainer Activities (Ind. Contacts)	130	15	130	0	130	16
Staff retention	>90%	75%	>90%	85%	>90%	89%
Outreach/Recruitment Activities	25	25	25	18	25	63
Mentors needed	6	6	5	5	5	10
Participants assigned to mentors	12	6	10	5	10	10
New paid work experience, online job readiness training, ITA, &	40	25	40	12	40	22
New Enrollments (In-school & Out-of-school)	40	19	40	16	40	27
Minimum Expenditures	\$218,200	\$146,347.10	\$218,200	\$122,540.13	\$221,200	\$114,565.78
Participant obligations		\$73,716.00		\$55,959.38		\$91,350.04
Participant retention	82%	95	82%	95%	82%	96
Employed or in Education within 60 days of exit	82%		82%		82%	
Completed credential of those attempting attainment (when the						
credential is scheduled to be completed)	60%		60%		60%	
Total Active Caseload						
Total Follow-up Caseload						
Met/Exceeded Goal						
Did not meet Goal but w/in 80-95%						
Did not meet Goal						





Service Provider Contract Indicators

10-Southwestern Area Workforce Development Board

~

PY21-Q3 5/2/2022

● Adult ○ DW ○ Youth ○ WP

Performance	Contribution					
Indi	cator	Actual	LWDB Plan	% Achieved	num	den
Employment Q2		82.26%	77.00%	106.83%	102	124
Employment Q4		76.14%	74.00%	102.89%	150	197
Credential		47.79%	50.50%	94.63%	54	113
Skill Gains		48.00%	56.00%	85.71%	84	175
Median Earnings		\$7,831.63	\$6,500.00	120.49%	102	0
About this D	ashboard (Ove	er (Under) Plan			
40.0%						
20.0%						
.0%						
-20.0%	Employment Q2	Employment Q4	Median S	Skill Gains Credential		

10-Southwestern Area Workforce Development Board

~

PY21-Q3 5/2/2022

O Adult • DW O Youth O WP

Performance Cont	tribution					
Indicator		Actual	LWDB Plan	% Achieved	num	den
Employment Q2		76.09%	68.00%	111.89%	35	46
Employment Q4		73.02%	68.50%	106.59%	46	63
Credential		18.18%	53.00%	34.31%	6	33
Skill Gains		41.24%	50.50%	81.66%	40	97
Median Earnings		\$6,684.59	\$6,100.00	109.58%	35	0
About this Dashboa	ard	Ove	er (Under) Plan			
20.0%						
.0%					-	
-20.0%						
-40.0%		Faralaura ant O.4	Madian	Idii Calaa		
Emp	ployment Q2	Employment Q4	Median S	kill Gains Credential		

10-Southwestern Area Workforce Development Board

O Adult O DW • Youth O WP

PY21-Q3 5/2/2022

Performance Cont	ribution					
Indicator		Actual	LWDB Plan	% Achieved	num	den
Employment Q2		71.84%	64.00%	6 11	12.26% 7	4 103
Employment Q4		63.21%	62.009	6 10	01.95% 6	7 106
Credential		36.00%	45.00%	6	30.00%	9 25
Skill Gains		13.36%	45.00%	6	29.69% 3	1 232
Median Earnings		\$2,809.82	\$3,190.0	3	38.08% 6	5 0
About this Dashboa	rd	Ov	er (Under) Plan			
20.0%						
.0%						
-20.0% -40.0% Employment Q2						
		Employment Q4	Median	Skill Gains C	redential	

- Customer Group: Adult

- Region/LWDB : Southwestern Area Workforce Development Board

- Office: NMWC - Dona Ana - Las Cruces - Age Selection:: Age at Participation - Filter by Date: Active

- Date Range: 1/1/2022 - 3/31/2022

l.	Participation Summary	Enrolled	Exited
A.	Total Participants	98	4
	Participants Carried In	64	2
	New Participants	34	(
В.	Eligible Youth 5% Exception		
	Youth 5% Exception	0	(
C.	In School / Out Of School Youth (Funding Definition)		
	In School Youth	0	(
	Out Of School Youth	0	(
D.	Program Exit Information		
	Entered Unsubsidized Employment		4
	Training Related Employment		4
	Entered Military Service		(
	Entered Qualified Apprenticeship		(
	Entered Post-Secondary Education		C
	Entered Advanced Training		C
	Individuals Attained Recognized Certificate/Diploma/Degree		C
	Individuals Attained High School Diploma/GED		C
	Returned to Secondary School		C
	Exits Excluded from Performance		C
	Other Exits		C
II.	Participation Characteristics Summary	Enrolled	Exited
Α.	Gender		
	Female	60	4
	Male	38	C
	Did not self-identify	0	C
В.	Age		
	14 - 18	5	C
	19 - 21	11	1
	22 - 24	18	C
	25 24		
	25 - 34	32	2
	25 - 34 35 - 44	32	
	35 - 44	17	(
	35 - 44 45 - 54	17 12	(
C.	35 - 44 45 - 54 55 - 64 65 and older	17 12 1	(
C.	35 - 44 45 - 54 55 - 64	17 12 1	(
C.	35 - 44 45 - 54 55 - 64 65 and older Race/Ethnicity	17 12 1 1 2	(
C.	35 - 44 45 - 54 55 - 64 65 and older Race/Ethnicity Ethnicity Hispanic or Latino	17 12 1 1 2	(
C.	35 - 44 45 - 54 55 - 64 65 and older Race/Ethnicity Ethnicity Hispanic or Latino American Indian / Alaskan Native	17 12 1 1 2 64 4	
C.	35 - 44 45 - 54 55 - 64 65 and older Race/Ethnicity Ethnicity Hispanic or Latino American Indian / Alaskan Native Asian	17 12 1 1 2 64 4 5	
C.	35 - 44 45 - 54 55 - 64 65 and older Race/Ethnicity Ethnicity Hispanic or Latino American Indian / Alaskan Native Asian African American / Black	17 12 1 1 2 64 4 5 3	(

	Veteran Status							
	Total Veterans	1						
	Served Less than 181 Days	0						
	Eligible Veteran	1						
	Other Eligible Person	0						
	Campaign Veteran	1						
	Disabled Veteran	0						
	Special Disabled Veteran	1						
	Recently Separated Veteran	0						
	Transitioning Service Member	0						
<u> </u>								
-	Labor Force Status Employed 55							
	Employed, but received notice of layoff or termination	0						
	Unemployed	43						
		43						
•	School Status at Participation							
	In School, High School or Less	0						
	In School, Alternative School	0						
	In School Attending Post High School	43						
	Out-of-School, High School Dropout	4						
	Out-of-School, High School Grad	51						
	Not Attending School, Within Age of Compulsory School Attendance	0						
) .	Unemployment Insurance Status							
	Eligible Claimant, Referred by WPRS	1						
	Eligible Claimant, referred by REA/RESEA	3						
	Eligible Claimant, not referred by WPRS/RESEA	5						
	Exhaustee	1						
1.	Barriers							
••								
	Disabled	4						
	Disabled English Language Learner	4						
	English Language Learner	1						
	English Language Learner Single Parent (including single pregnant women)	1 16						
	English Language Learner Single Parent (including single pregnant women) Displaced Homemaker	1 16 0						
	English Language Learner Single Parent (including single pregnant women) Displaced Homemaker Offenders	1 16 0 2						
	English Language Learner Single Parent (including single pregnant women) Displaced Homemaker Offenders Homeless	1 16 0 2 0						
	English Language Learner Single Parent (including single pregnant women) Displaced Homemaker Offenders Homeless Runaway Youth	1 16 0 2 0 0						
	English Language Learner Single Parent (including single pregnant women) Displaced Homemaker Offenders Homeless Runaway Youth Pregnant / Parenting Youth	1 16 0 2 0 0 0						
	English Language Learner Single Parent (including single pregnant women) Displaced Homemaker Offenders Homeless Runaway Youth Pregnant / Parenting Youth Youth Requires Additional Assistance	1 16 0 2 0 0						
	English Language Learner Single Parent (including single pregnant women) Displaced Homemaker Offenders Homeless Runaway Youth Pregnant / Parenting Youth	1 16 0 2 0 0 0						
	English Language Learner Single Parent (including single pregnant women) Displaced Homemaker Offenders Homeless Runaway Youth Pregnant / Parenting Youth Youth Requires Additional Assistance	1 16 0 2 0 0 0 0						
	English Language Learner Single Parent (including single pregnant women) Displaced Homemaker Offenders Homeless Runaway Youth Pregnant / Parenting Youth Youth Requires Additional Assistance Youth Serious Barriers to Employment (WIA legacy)	1 16 0 2 0 0 0 0						
	English Language Learner Single Parent (including single pregnant women) Displaced Homemaker Offenders Homeless Runaway Youth Pregnant / Parenting Youth Youth Requires Additional Assistance Youth Serious Barriers to Employment (WIA legacy) Basic Literacy Skills Deficient	1 16 0 2 0 0 0 0 0 0						
	English Language Learner Single Parent (including single pregnant women) Displaced Homemaker Offenders Homeless Runaway Youth Pregnant / Parenting Youth Youth Requires Additional Assistance Youth Serious Barriers to Employment (WIA legacy) Basic Literacy Skills Deficient Youth in, or aged out of, Foster Care	1 16 0 2 0 0 0 0 0 0 0						
	English Language Learner Single Parent (including single pregnant women) Displaced Homemaker Offenders Homeless Runaway Youth Pregnant / Parenting Youth Youth Requires Additional Assistance Youth Serious Barriers to Employment (WIA legacy) Basic Literacy Skills Deficient Youth in, or aged out of, Foster Care Out of Home Placement	1 16 0 2 0 0 0 0 0 0 0 0						
	English Language Learner Single Parent (including single pregnant women) Displaced Homemaker Offenders Homeless Runaway Youth Pregnant / Parenting Youth Youth Requires Additional Assistance Youth Serious Barriers to Employment (WIA legacy) Basic Literacy Skills Deficient Youth in, or aged out of, Foster Care Out of Home Placement Eligible under Section 477 of the Social Security Act	1 16 0 2 0 0 0 0 0 0 0 0						
	English Language Learner Single Parent (including single pregnant women) Displaced Homemaker Offenders Homeless Runaway Youth Pregnant / Parenting Youth Youth Requires Additional Assistance Youth Serious Barriers to Employment (WIA legacy) Basic Literacy Skills Deficient Youth in, or aged out of, Foster Care Out of Home Placement Eligible under Section 477 of the Social Security Act American Indian/Alaskan Native Hawaiian Native	1 16 0 2 0 0 0 0 0 0 0 0 0 0 0 0						
	English Language Learner Single Parent (including single pregnant women) Displaced Homemaker Offenders Homeless Runaway Youth Pregnant / Parenting Youth Youth Requires Additional Assistance Youth Serious Barriers to Employment (WIA legacy) Basic Literacy Skills Deficient Youth in, or aged out of, Foster Care Out of Home Placement Eligible under Section 477 of the Social Security Act American Indian/Alaskan Native Hawaiian Native Within 2 years of exhausting TANF lifetime eligibility	1 16 0 2 0 0 0 0 0 0 0 0 0 0 0 0 0 0						
	English Language Learner Single Parent (including single pregnant women) Displaced Homemaker Offenders Homeless Runaway Youth Pregnant / Parenting Youth Youth Requires Additional Assistance Youth Serious Barriers to Employment (WIA legacy) Basic Literacy Skills Deficient Youth in, or aged out of, Foster Care Out of Home Placement Eligible under Section 477 of the Social Security Act American Indian/Alaskan Native Hawaiian Native	1 16 0 2 0 0 0 0 0 0 0 0 0 0 0 0						

Income / Public Assistance		
Low Income	84	
TANF	1	(
SSI	1	
Receiving Social Security Disability Insurance Income (SSDI)	1	
State or Local Income-Based Public Assistance (General Assistance)	60	
Refugee Cash Assistance (WIA Legacy)	0	
Supplemental Nutrition Assistance Program (SNAP)	25	(
Foster Child (State or Local Payments are Made)	0	(
Youth living in the High-poverty Area	0	(
Youth Receives or is Eligible to Receive Free or Reduced Lunch	0	(

- Customer Group: Dislocated Worker

- Region/LWDB : Southwestern Area Workforce Development Board

- Office: NMWC - Dona Ana - Las Cruces

- Age Selection:: Age at Participation

l.	Participation Summary	Enrolled	Exited
A.	Total Participants	68	2
	Participants Carried In	38	2
	New Participants	30	0
В.	Eligible Youth 5% Exception		
	Youth 5% Exception	0	0
C.	In School / Out Of School Youth (Funding Definition)		
	In School Youth	0	0
	Out Of School Youth	0	0
D.	Program Exit Information		
	Entered Unsubsidized Employment		1
	Training Related Employment		1
	Entered Military Service		0
	Entered Qualified Apprenticeship		0
	Entered Post-Secondary Education		0
	Entered Advanced Training		0
	Individuals Attained Recognized Certificate/Diploma/Degree		0
	Individuals Attained High School Diploma/GED		0
	Returned to Secondary School		0
	Exits Excluded from Performance		0
	Other Exits		1
II.	Participation Characteristics Summary	Enrolled	Exited
A.	Gender		
	Female	40	^
	remale	40	U
	Male	28	2
			2
В.	Male	28	2
В.	Male Did not self-identify	28	2
В.	Male Did not self-identify Age	28	2
В.	Male Did not self-identify Age 14 - 18	28 0	0
В.	Male Did not self-identify Age 14 - 18 19 - 21	0 3	0 0
В.	Male Did not self-identify Age 14 - 18 19 - 21 22 - 24	28 0 0 3 3	0 0 0
В.	Male Did not self-identify Age 14 - 18 19 - 21 22 - 24 25 - 34	28 0 3 3 23	0 0 0
B.	Male Did not self-identify Age 14 - 18 19 - 21 22 - 24 25 - 34 35 - 44	28 0 0 3 3 23 29	2 0 0 0 0 1 1
B.	Male Did not self-identify Age 14 - 18 19 - 21 22 - 24 25 - 34 35 - 44 45 - 54	28 0 0 3 3 23 29 7	2 0 0 0 0 1 1
B.	Male Did not self-identify Age 14 - 18 19 - 21 22 - 24 25 - 34 35 - 44 45 - 54 55 - 64	28 0 0 3 3 23 29 7	2 0 0 0 0 1 1
	Male Did not self-identify Age 14 - 18 19 - 21 22 - 24 25 - 34 35 - 44 45 - 54 55 - 64 65 and older	28 0 0 3 3 23 29 7	2 0 0 0 0 1 1
	Male Did not self-identify Age 14 - 18 19 - 21 22 - 24 25 - 34 35 - 44 45 - 54 55 - 64 65 and older Race/Ethnicity	28 0 3 3 23 29 7 3 0	2 0 0 0 0 1 1 0 0
	Male Did not self-identify Age 14 - 18 19 - 21 22 - 24 25 - 34 35 - 44 45 - 54 55 - 64 65 and older Race/Ethnicity Ethnicity Hispanic or Latino	28 0 0 3 3 23 29 7 3 0	2 0 0 0 0 0 1 1 0 0
	Male Did not self-identify Age 14 - 18 19 - 21 22 - 24 25 - 34 35 - 44 45 - 54 55 - 64 65 and older Race/Ethnicity Ethnicity Hispanic or Latino American Indian / Alaskan Native	28 0 3 3 23 29 7 3 0	
	Male Did not self-identify Age 14 - 18 19 - 21 22 - 24 25 - 34 35 - 44 45 - 54 55 - 64 65 and older Race/Ethnicity Ethnicity Hispanic or Latino American Indian / Alaskan Native Asian	28 0 0 3 3 23 29 7 3 0	2 C C C C C C C C C
	Male Did not self-identify Age 14 - 18 19 - 21 22 - 24 25 - 34 35 - 44 45 - 54 55 - 64 65 and older Race/Ethnicity Ethnicity Hispanic or Latino American Indian / Alaskan Native Asian African American / Black	28 0 0 3 3 23 29 7 3 0 46 2 0 0	2 0 0 0 0 0 1 1 0 0 0 0

_	Veteran Status			
	Total Veterans	2		
	Served Less than 181 Days	0		
	Eligible Veteran	1		
	Other Eligible Person	1		
	Campaign Veteran	1		
	Disabled Veteran	0		
	Special Disabled Veteran	0		
	Recently Separated Veteran	0		
	Transitioning Service Member	0		
Ε.	Labor Force Status			
	Employed	8		
	Employed, but received notice of layoff or termination	0		
	Unemployed	60		
F.	School Status at Participation			
•	In School, High School or Less	0		
	In School, Alternative School	0		
	In School Attending Post High School	13		
	Out-of-School, High School Dropout	5		
	Out-of-School, High School Grad	50		
	Not Attending School, Within Age of Compulsory School Attendance	0		
€.	Unemployment Insurance Status			
	Eligible Claimant, Referred by WPRS	0		
	Eligible Claimant, referred by REA/RESEA	10		
	Eligible Claimant, not referred by WPRS/RESEA	19		
	Exhaustee	8		
1.	Barriers Exhaustee	8		
1.		1		
1.	Barriers			
1.	Barriers Disabled	1		
1.	Barriers Disabled English Language Learner	1 0		
1.	Barriers Disabled English Language Learner Single Parent (including single pregnant women)	1 0 11		
l.	Barriers Disabled English Language Learner Single Parent (including single pregnant women) Displaced Homemaker	1 0 11 0		
l.	Barriers Disabled English Language Learner Single Parent (including single pregnant women) Displaced Homemaker Offenders	1 0 11 0 11		
1.	Barriers Disabled English Language Learner Single Parent (including single pregnant women) Displaced Homemaker Offenders Homeless	1 0 11 0 11 0		
1.	Barriers Disabled English Language Learner Single Parent (including single pregnant women) Displaced Homemaker Offenders Homeless Runaway Youth	1 0 111 0 1 1 0 0		
1.	Barriers Disabled English Language Learner Single Parent (including single pregnant women) Displaced Homemaker Offenders Homeless Runaway Youth Pregnant / Parenting Youth	1 0 11 0 11 0 1 0 0		
1.	Barriers Disabled English Language Learner Single Parent (including single pregnant women) Displaced Homemaker Offenders Homeless Runaway Youth Pregnant / Parenting Youth Youth Requires Additional Assistance	1 0 111 0 1 1 0 0 0 0		
1.	Barriers Disabled English Language Learner Single Parent (including single pregnant women) Displaced Homemaker Offenders Homeless Runaway Youth Pregnant / Parenting Youth Youth Requires Additional Assistance Youth Serious Barriers to Employment (WIA legacy) Basic Literacy Skills Deficient	1 0 111 0 11 0 0 0 0		
1.	Barriers Disabled English Language Learner Single Parent (including single pregnant women) Displaced Homemaker Offenders Homeless Runaway Youth Pregnant / Parenting Youth Youth Requires Additional Assistance Youth Serious Barriers to Employment (WIA legacy) Basic Literacy Skills Deficient Youth in, or aged out of, Foster Care	1 0 111 0 11 0 0 0 0 0 0		
1.	Barriers Disabled English Language Learner Single Parent (including single pregnant women) Displaced Homemaker Offenders Homeless Runaway Youth Pregnant / Parenting Youth Youth Requires Additional Assistance Youth Serious Barriers to Employment (WIA legacy) Basic Literacy Skills Deficient Youth in, or aged out of, Foster Care Out of Home Placement	1 0 0 11 0 0 0 0 0 0 0 0 0 0 0 0 0 0 0		
1.	Barriers Disabled English Language Learner Single Parent (including single pregnant women) Displaced Homemaker Offenders Homeless Runaway Youth Pregnant / Parenting Youth Youth Requires Additional Assistance Youth Serious Barriers to Employment (WIA legacy) Basic Literacy Skills Deficient Youth in, or aged out of, Foster Care Out of Home Placement Eligible under Section 477 of the Social Security Act	1 0 0 11 0 0 0 0 0 0 0 0 0 0 0 0 0 0 0		
1.	Disabled English Language Learner Single Parent (including single pregnant women) Displaced Homemaker Offenders Homeless Runaway Youth Pregnant / Parenting Youth Youth Requires Additional Assistance Youth Serious Barriers to Employment (WIA legacy) Basic Literacy Skills Deficient Youth in, or aged out of, Foster Care Out of Home Placement Eligible under Section 477 of the Social Security Act American Indian/Alaskan Native	1 0 0 11 0 0 0 0 0 0 0 0 0 0 0 0 0 0 0		
1.	Disabled English Language Learner Single Parent (including single pregnant women) Displaced Homemaker Offenders Homeless Runaway Youth Pregnant / Parenting Youth Youth Requires Additional Assistance Youth Serious Barriers to Employment (WIA legacy) Basic Literacy Skills Deficient Youth in, or aged out of, Foster Care Out of Home Placement Eligible under Section 477 of the Social Security Act American Indian/Alaskan Native Hawaiian Native	1 0 0 11 0 0 1 1 1 0 0 0 0 0 0 0 0 0 0		
1.	Disabled English Language Learner Single Parent (including single pregnant women) Displaced Homemaker Offenders Homeless Runaway Youth Pregnant / Parenting Youth Youth Requires Additional Assistance Youth Serious Barriers to Employment (WIA legacy) Basic Literacy Skills Deficient Youth in, or aged out of, Foster Care Out of Home Placement Eligible under Section 477 of the Social Security Act American Indian/Alaskan Native Hawaiian Native Within 2 years of exhausting TANF lifetime eligibility	1 0 0 11 0 0 0 0 0 0 0 0 0 0 0 0 0 0 0		
1.	Disabled English Language Learner Single Parent (including single pregnant women) Displaced Homemaker Offenders Homeless Runaway Youth Pregnant / Parenting Youth Youth Requires Additional Assistance Youth Serious Barriers to Employment (WIA legacy) Basic Literacy Skills Deficient Youth in, or aged out of, Foster Care Out of Home Placement Eligible under Section 477 of the Social Security Act American Indian/Alaskan Native Hawaiian Native	1 0 0 11 0 0 1 1 1 0 0 0 0 0 0 0 0 0 0		

Income / Public Assistance		
Low Income	6	5 2
TANF		1 0
SSI		0
Receiving Social Security Disability Insurance Income (SSDI)		0
State or Local Income-Based Public Assistance (General Assista	ance) 4	7 2
Refugee Cash Assistance (WIA Legacy)		0
Supplemental Nutrition Assistance Program (SNAP)	2	0 1
Foster Child (State or Local Payments are Made)		1 0
Youth living in the High-poverty Area		0
Youth Receives or is Eligible to Receive Free or Reduced Lunch		0

- Customer Group: Youth
- State Region: State Region 1

- Region/LWDB : Southwestern Area Workforce Development Board

- Office: NMWC-Youth - Dona Ana County
- Age Selection:: Age at Participation

l.	Participation Summary	Enrolled	Exited
A.	Total Participants	57	11
	Participants Carried In	52	11
	New Participants	5	0
В.	Eligible Youth 5% Exception		
	Youth 5% Exception	0	0
C.	In School / Out Of School Youth (Funding Definition)		
	In School Youth	20	7
	Out Of School Youth	37	4
D.	Program Exit Information		
	Entered Unsubsidized Employment		0
	Training Related Employment		0
	Entered Military Service		0
	Entered Qualified Apprenticeship		0
	Entered Post-Secondary Education		0
	Entered Advanced Training		0
	Individuals Attained Recognized Certificate/Diploma/Degree		0
	Individuals Attained High School Diploma/GED		1
	Returned to Secondary School		0
	Exits Excluded from Performance		0
	Other Exits		11
II.	Participation Characteristics Summary	Enrolled	Exited
A.	Gender		
	Female	35	6
	Male	21	5
	Did not self-identify	1	0
В.	Age		
	14 - 18	22	6
	19 - 21	24	5
	22 - 24	11	0
	25 - 34	0	0
	35 - 44	0	0
	35 - 44 45 - 54	0	0
	45 - 54	0	0
C.	45 - 54 55 - 64	0	0
C.	45 - 54 55 - 64 65 and older	0	0
C.	45 - 54 55 - 64 65 and older Race/Ethnicity	0 0	0 0 0
C.	45 - 54 55 - 64 65 and older Race/Ethnicity Ethnicity Hispanic or Latino	0 0 0	0 0 0 8 0
C.	45 - 54 55 - 64 65 and older Race/Ethnicity Ethnicity Hispanic or Latino American Indian / Alaskan Native	0 0 0 0 37 2	0 0 0
C.	45 - 54 55 - 64 65 and older Race/Ethnicity Ethnicity Hispanic or Latino American Indian / Alaskan Native Asian	0 0 0 37 2 0	0 0 0 0 8 0 0 0
C.	45 - 54 55 - 64 65 and older Race/Ethnicity Ethnicity Hispanic or Latino American Indian / Alaskan Native Asian African American / Black	0 0 0 37 2 0 2	0 0 0 8 0

D.	Votoran Status				
υ. 		0			
		0			
	·				
	Total Veterans Served Less than 181 Days Eligible Veteran Other Eligible Person Campaign Veteran Disabled Veteran Special Disabled Veteran Recently Separated Veteran Transitioning Service Member Labor Force Status Employed Employed, but received notice of layoff or termination Unemployed School Status at Participation In School, Alternative School In School, Alternative School In School, Alternative School Out-of-School, High School Or Dropout Out-of-School, High School Grad Not Attending School, Within Age of Compulsory School Attendance Unemployment Insurance Status Eligible Claimant, Referred by WPRS/RESEA Eligible Claimant, not referred by WPRS/RESEA Exhaustee	0			
		0			
	_ · ·	0			
		0			
		0			
		0			
	Transitioning Service Member	0			
E.	Labor Force Status				
	Employed	7			
	Employed, but received notice of layoff or termination	0			
	Unemployed	50			
F.	School Status at Participation				
	·	12			
		0			
		9			
		15			
		19			
		2			
		2			
€.					
		0			
		0			
		0			
	Exhaustee	0			
1.	Barriers				
	Disabled	4			
	English Language Learner	1			
	Single Parent (including single pregnant women)	0			
	Displaced Homemaker	0			
	Offenders	0			
	Homeless	2			
	Runaway Youth	0			
	Pregnant / Parenting Youth	7			
	Youth Requires Additional Assistance	0			
	Youth Serious Barriers to Employment (WIA legacy)	0			
	Basic Literacy Skills Deficient	50			
	Youth in, or aged out of, Foster Care	0			
	Out of Home Placement	0			
	Eligible under Section 477 of the Social Security Act	0			
	American Indian/Alaskan Native	0			
	Hawaiian Native	0			
	Within 2 years of exhausting TANF lifetime eligibility	0			
	Facing Substantial Cultural Barriers	0			
	Eligible Migrant Seasonal Farmworkers as defined in WIOA Sec 167 (i)	0			
	Meets Governor's special barriers to employment	0			

I.	Income / Public Assistance		
	Low Income	55	11
	TANF	0	C
	SSI	0	C
	Receiving Social Security Disability Insurance Income (SSDI)	0	0
	State or Local Income-Based Public Assistance (General Assistance)	0	C
	Refugee Cash Assistance (WIA Legacy)	0	0
	Supplemental Nutrition Assistance Program (SNAP)	0	0
	Foster Child (State or Local Payments are Made)	0	0
	Youth living in the High-poverty Area	0	0
	Youth Receives or is Eligible to Receive Free or Reduced Lunch	0	0

- Customer Group: Adult

- Region/LWDB : Southwestern Area Workforce Development Board

- Office: NMWC - Dona Ana - Sunland Park

Age Selection: Age at ParticipationFilter by Date: Active

- Date Range: 1/1/2022 - 3/31/2022

l.	Participation Summary	Enrolled	Exited
A.	Total Participants	4	0
	Participants Carried In	3	0
	New Participants	1	C
В.	Eligible Youth 5% Exception		
	Youth 5% Exception	0	C
C.	In School / Out Of School Youth (Funding Definition)		
	In School Youth	0	C
	Out Of School Youth	0	C
D.	Program Exit Information		
	Entered Unsubsidized Employment		0
	Training Related Employment		0
	Entered Military Service		0
	Entered Qualified Apprenticeship		0
	Entered Post-Secondary Education		0
	Entered Advanced Training	1	0
	Individuals Attained Recognized Certificate/Diploma/Degree		0
	Individuals Attained High School Diploma/GED		0
	Returned to Secondary School		0
	Exits Excluded from Performance		0
	Other Exits		0
II.	Participation Characteristics Summary	Enrolled	Exited
A.	Gender		
	Female	3	0
	Male	1	0
	Male	'	
	Did not self-identify	0	0
В.			0
В.	Did not self-identify		
B.	Did not self-identify Age	0	
B.	Did not self-identify Age 14 - 18	0	C
B.	Did not self-identify Age 14 - 18 19 - 21	0 0	0
B.	Did not self-identify Age 14 - 18 19 - 21 22 - 24	0 0 0 2	0
B.	Did not self-identify Age 14 - 18 19 - 21 22 - 24 25 - 34	0 0 0 2 1	C C C
B.	Did not self-identify Age 14 - 18 19 - 21 22 - 24 25 - 34 35 - 44	0 0 0 2 1 1 1	C C C C C C C C C C C C C C C C C C C
B.	Did not self-identify Age 14 - 18 19 - 21 22 - 24 25 - 34 35 - 44 45 - 54	0 0 0 2 1 1 0	C C C C C
B.	Did not self-identify Age 14 - 18 19 - 21 22 - 24 25 - 34 35 - 44 45 - 54 55 - 64	0 0 0 2 1 1 0	C C C C C
	Did not self-identify Age 14 - 18 19 - 21 22 - 24 25 - 34 35 - 44 45 - 54 55 - 64 65 and older	0 0 0 2 1 1 0	C C C C C
	Did not self-identify Age 14 - 18 19 - 21 22 - 24 25 - 34 35 - 44 45 - 54 55 - 64 65 and older Race/Ethnicity	0 0 0 2 1 1 0 0	
	Did not self-identify Age 14 - 18 19 - 21 22 - 24 25 - 34 35 - 44 45 - 54 55 - 64 65 and older Race/Ethnicity Ethnicity Hispanic or Latino	0 0 0 2 1 1 0 0 0	
	Did not self-identify Age 14 - 18 19 - 21 22 - 24 25 - 34 35 - 44 45 - 54 55 - 64 65 and older Race/Ethnicity Ethnicity Hispanic or Latino American Indian / Alaskan Native	0 0 0 2 1 1 0 0 0	
	Did not self-identify Age 14 - 18 19 - 21 22 - 24 25 - 34 35 - 44 45 - 54 55 - 64 65 and older Race/Ethnicity Ethnicity Hispanic or Latino American Indian / Alaskan Native Asian	0 0 0 2 1 1 1 0 0 0	
	Age 14 - 18 19 - 21 22 - 24 25 - 34 35 - 44 45 - 54 55 - 64 65 and older Race/Ethnicity Ethnicity Hispanic or Latino American Indian / Alaskan Native Asian African American / Black	0 0 0 2 1 1 0 0 0	

_	luc.			
D.	Veteran Status			
	Total Veterans	0		
	Served Less than 181 Days	0		
	Eligible Veteran	0		
	Other Eligible Person	0		
	Campaign Veteran	0		
	Disabled Veteran	0		
	Special Disabled Veteran	0		
	Recently Separated Veteran	0		
	Transitioning Service Member	0		
E.	Labor Force Status			
	Employed	4		
	Employed, but received notice of layoff or termination	0		
	Unemployed	0		
F.	School Status at Participation			
	In School, High School or Less	0		
	In School, Alternative School	0		
	In School Attending Post High School	2		
	Out-of-School, High School Dropout	0		
	Out-of-School, High School Grad	2		
	Not Attending School, Within Age of Compulsory School Attendance	0		
G.	Unemployment Insurance Status			
	Eligible Claimant, Referred by WPRS	0		
	Eligible Claimant, referred by REA/RESEA	0		
	Eligible Claimant, not referred by WPRS/RESEA	0		
	Exhaustee	0		
Н.	Barriers			
	Disabled	0		
	English Language Learner	0		
	Single Parent (including single pregnant women)	2		
	Displaced Homemaker	0		
	Offenders	0		
	Homeless	0		
	Runaway Youth	0		
	Pregnant / Parenting Youth			
	Pregnant / Parenting Youth	0		
	Verth Deminer Additional Assistance	0		
	Youth Requires Additional Assistance	0		
	Youth Serious Barriers to Employment (WIA legacy)	0		
	Youth Serious Barriers to Employment (WIA legacy) Basic Literacy Skills Deficient	0		
	Youth Serious Barriers to Employment (WIA legacy) Basic Literacy Skills Deficient Youth in, or aged out of, Foster Care	0		
	Youth Serious Barriers to Employment (WIA legacy) Basic Literacy Skills Deficient	0		
	Youth Serious Barriers to Employment (WIA legacy) Basic Literacy Skills Deficient Youth in, or aged out of, Foster Care	0 0		
	Youth Serious Barriers to Employment (WIA legacy) Basic Literacy Skills Deficient Youth in, or aged out of, Foster Care Out of Home Placement	0 0 0		
	Youth Serious Barriers to Employment (WIA legacy) Basic Literacy Skills Deficient Youth in, or aged out of, Foster Care Out of Home Placement Eligible under Section 477 of the Social Security Act	0 0 0 0		
	Youth Serious Barriers to Employment (WIA legacy) Basic Literacy Skills Deficient Youth in, or aged out of, Foster Care Out of Home Placement Eligible under Section 477 of the Social Security Act American Indian/Alaskan Native	0 0 0 0 0		
	Youth Serious Barriers to Employment (WIA legacy) Basic Literacy Skills Deficient Youth in, or aged out of, Foster Care Out of Home Placement Eligible under Section 477 of the Social Security Act American Indian/Alaskan Native Hawaiian Native	0 0 0 0 0 0		
	Youth Serious Barriers to Employment (WIA legacy) Basic Literacy Skills Deficient Youth in, or aged out of, Foster Care Out of Home Placement Eligible under Section 477 of the Social Security Act American Indian/Alaskan Native Hawaiian Native Within 2 years of exhausting TANF lifetime eligibility	0 0 0 0 0 0 0		

Income / Public Assistance		
Low Income	4	
TANF	0	
SSI	0	
Receiving Social Security Disability Insurance Income (SSDI)	0	
State or Local Income-Based Public Assistance (General Assistance)	1	
Refugee Cash Assistance (WIA Legacy)	0	
Supplemental Nutrition Assistance Program (SNAP)	2	
Foster Child (State or Local Payments are Made)	0	
Youth living in the High-poverty Area	0	
Youth Receives or is Eligible to Receive Free or Reduced Lunch	0	

- Customer Group: Dislocated Worker

- Region/LWDB : Southwestern Area Workforce Development Board

- Office: NMWC - Dona Ana - Sunland Park

Age Selection:: Age at ParticipationFilter by Date: Active

- Date Range: 1/1/2022 - 3/31/2022

I.	Participation Summary	Enrolled	Exited
A.	Total Participants	5	0
	Participants Carried In	5	C
	New Participants	0	C
В.	Eligible Youth 5% Exception		
	Youth 5% Exception	0	C
C.	In School / Out Of School Youth (Funding Definition)		
	In School Youth	0	О
	Out Of School Youth	0	0
D.	Program Exit Information		
	Entered Unsubsidized Employment		C
	Training Related Employment		0
	Entered Military Service		C
	Entered Qualified Apprenticeship		0
	Entered Post-Secondary Education		0
	Entered Advanced Training		0
	Individuals Attained Recognized Certificate/Diploma/Degree		0
	Individuals Attained High School Diploma/GED		0
	Returned to Secondary School		0
	Exits Excluded from Performance		0
	Other Exits		0
II.	Participation Characteristics Summary	Enrolled	Exited
A.	Gender		
	Female	4	0
	Male	1	0
	Did a standard in the same in		
	Did not self-identify	0	0
B.	Age	0	0
B.	·	0	
B.	Age		C
B.	Age 14 - 18	0	C
B.	Age 14 - 18 19 - 21	0	0
B.	Age 14 - 18 19 - 21 22 - 24	0 0	0 0
B.	Age 14 - 18 19 - 21 22 - 24 25 - 34	0 0 0 3	000000000000000000000000000000000000000
B.	Age 14 - 18 19 - 21 22 - 24 25 - 34 35 - 44	0 0 0 3 3 1	C C C C C C
B.	Age 14 - 18 19 - 21 22 - 24 25 - 34 35 - 44 45 - 54	0 0 0 3 1 1	C C C C C C C C C C C C C C C C C C C
В.	Age 14 - 18 19 - 21 22 - 24 25 - 34 35 - 44 45 - 54 55 - 64	0 0 0 3 1	C C C C C C C C C C C C C C C C C C C
	Age 14 - 18 19 - 21 22 - 24 25 - 34 35 - 44 45 - 54 55 - 64 65 and older	0 0 0 3 1	C C C C C C C C C C C C C C C C C C C
	Age 14 - 18 19 - 21 22 - 24 25 - 34 35 - 44 45 - 54 55 - 64 65 and older Race/Ethnicity	0 0 0 3 1 0	
	Age 14 - 18 19 - 21 22 - 24 25 - 34 35 - 44 45 - 54 55 - 64 65 and older Race/Ethnicity Ethnicity Hispanic or Latino	0 0 0 3 1 0 1	
	Age 14 - 18 19 - 21 22 - 24 25 - 34 35 - 44 45 - 54 55 - 64 65 and older Race/Ethnicity Ethnicity Hispanic or Latino American Indian / Alaskan Native	0 0 0 3 1 0 1 0	
	Age 14 - 18 19 - 21 22 - 24 25 - 34 35 - 44 45 - 54 55 - 64 65 and older Race/Ethnicity Ethnicity Hispanic or Latino American Indian / Alaskan Native Asian	0 0 0 3 1 0 1 0 3 3 0	
	Age 14 - 18 19 - 21 22 - 24 25 - 34 35 - 44 45 - 54 55 - 64 65 and older Race/Ethnicity Ethnicity Hispanic or Latino American Indian / Alaskan Native Asian African American / Black	0 0 0 3 1 0 1 0 3 0 0	

) .	late and a			
	Veteran Status			
	Total Veterans	0		
	Served Less than 181 Days	0		
	Eligible Veteran	0		
	Other Eligible Person	0		
	Campaign Veteran	0		
	Disabled Veteran	0		
	Special Disabled Veteran	0		
	Recently Separated Veteran	0		
	Transitioning Service Member	0		
<u> </u>	Labor Force Status			
	Employed	0		
	Employed, but received notice of layoff or termination	0		
	Unemployed	5		
=.	School Status at Participation			
•	In School, High School or Less	0		
	In School, Alternative School	0		
	In School Attending Post High School			
		2		
	Out-of-School, High School Dropout	1		
	Out-of-School, High School Grad	2		
	Not Attending School, Within Age of Compulsory School Attendance	0		
€.	Unemployment Insurance Status			
	Eligible Claimant, Referred by WPRS	1		
	Eligible Claimant, referred by REA/RESEA	0		
	Eligible Claimant, not referred by WPRS/RESEA	1		
	Exhaustee	1		
1.	Barriers			
	Disabled	0		
	English Language Learner	0		
	Single Parent (including single pregnant women)	1		
	Single Parent (including single pregnant women) Displaced Homemaker	1		
	Displaced Homemaker	1		
	Displaced Homemaker Offenders	1 0		
	Displaced Homemaker Offenders Homeless	1 0 0		
	Displaced Homemaker Offenders Homeless Runaway Youth	0 0		
	Displaced Homemaker Offenders Homeless Runaway Youth Pregnant / Parenting Youth	1 0 0 0		
	Displaced Homemaker Offenders Homeless Runaway Youth Pregnant / Parenting Youth Youth Requires Additional Assistance	0 0 0 0 0		
	Displaced Homemaker Offenders Homeless Runaway Youth Pregnant / Parenting Youth Youth Requires Additional Assistance Youth Serious Barriers to Employment (WIA legacy)	1 0 0 0 0 0		
	Displaced Homemaker Offenders Homeless Runaway Youth Pregnant / Parenting Youth Youth Requires Additional Assistance Youth Serious Barriers to Employment (WIA legacy) Basic Literacy Skills Deficient	1 0 0 0 0 0 0		
	Displaced Homemaker Offenders Homeless Runaway Youth Pregnant / Parenting Youth Youth Requires Additional Assistance Youth Serious Barriers to Employment (WIA legacy) Basic Literacy Skills Deficient Youth in, or aged out of, Foster Care	1 0 0 0 0 0		
	Displaced Homemaker Offenders Homeless Runaway Youth Pregnant / Parenting Youth Youth Requires Additional Assistance Youth Serious Barriers to Employment (WIA legacy) Basic Literacy Skills Deficient	1 0 0 0 0 0 0		
	Displaced Homemaker Offenders Homeless Runaway Youth Pregnant / Parenting Youth Youth Requires Additional Assistance Youth Serious Barriers to Employment (WIA legacy) Basic Literacy Skills Deficient Youth in, or aged out of, Foster Care	1 0 0 0 0 0 0 0		
	Displaced Homemaker Offenders Homeless Runaway Youth Pregnant / Parenting Youth Youth Requires Additional Assistance Youth Serious Barriers to Employment (WIA legacy) Basic Literacy Skills Deficient Youth in, or aged out of, Foster Care Out of Home Placement	1 0 0 0 0 0 0 0 0		
	Displaced Homemaker Offenders Homeless Runaway Youth Pregnant / Parenting Youth Youth Requires Additional Assistance Youth Serious Barriers to Employment (WIA legacy) Basic Literacy Skills Deficient Youth in, or aged out of, Foster Care Out of Home Placement Eligible under Section 477 of the Social Security Act	1 0 0 0 0 0 0 0 0 0		
	Displaced Homemaker Offenders Homeless Runaway Youth Pregnant / Parenting Youth Youth Requires Additional Assistance Youth Serious Barriers to Employment (WIA legacy) Basic Literacy Skills Deficient Youth in, or aged out of, Foster Care Out of Home Placement Eligible under Section 477 of the Social Security Act American Indian/Alaskan Native	1 0 0 0 0 0 0 0 0 0 0 0		
	Displaced Homemaker Offenders Homeless Runaway Youth Pregnant / Parenting Youth Youth Requires Additional Assistance Youth Serious Barriers to Employment (WIA legacy) Basic Literacy Skills Deficient Youth in, or aged out of, Foster Care Out of Home Placement Eligible under Section 477 of the Social Security Act American Indian/Alaskan Native Hawaiian Native	1 0 0 0 0 0 0 0 0 0 0 0 0		
	Displaced Homemaker Offenders Homeless Runaway Youth Pregnant / Parenting Youth Youth Requires Additional Assistance Youth Serious Barriers to Employment (WIA legacy) Basic Literacy Skills Deficient Youth in, or aged out of, Foster Care Out of Home Placement Eligible under Section 477 of the Social Security Act American Indian/Alaskan Native Hawaiian Native Within 2 years of exhausting TANF lifetime eligibility	1 0 0 0 0 0 0 0 0 0 0 0 0 0		

Incor	me / Public Assistance		
Low Ir	ncome	5	
TANF		2	
SSI		0	
Recei	ving Social Security Disability Insurance Income (SSDI)	0	
State	or Local Income-Based Public Assistance (General Assistance)	3	
Refug	ee Cash Assistance (WIA Legacy)	0	
Suppl	emental Nutrition Assistance Program (SNAP)	2	
Foste	r Child (State or Local Payments are Made)	0	
Youth	living in the High-poverty Area	0	
Youth	Receives or is Eligible to Receive Free or Reduced Lunch	0	

- Customer Group: Youth
- State Region: State Region 1

- Region/LWDB : Southwestern Area Workforce Development Board - Office: NMWC-Youth -Dona Ana Sunland Park Office

Age Selection:: Age at Participation
Filter by Date: Active
Date Range: 1/1/2022 - 3/31/2022

I.	- Date Range: 1/1/2022 - 3/31/2022 Participation Summary	Enrolled	Exited	
Α.	Total Participants	61	3	
	Participants Carried In	53	3	
	New Participants	8	0	
В.	Eligible Youth 5% Exception			
	Youth 5% Exception	0	0	
C.	In School / Out Of School Youth (Funding Definition)			
	In School Youth	19	3	
	Out Of School Youth	42	0	
D.	Program Exit Information			
	Entered Unsubsidized Employment		0	
	Training Related Employment		0	
	Entered Military Service		0	
	Entered Qualified Apprenticeship		0	
	Entered Post-Secondary Education		0	
	Entered Advanced Training		0	
	Individuals Attained Recognized Certificate/Diploma/Degree		0	
	Individuals Attained High School Diploma/GED		0	
	Returned to Secondary School		0	
	Exits Excluded from Performance		0	
	Other Exits		3	
II.	Participation Characteristics Summary	Enrolled	Exited	
A.	Gender			
	Female	35	2	
	Male	26	1	
	Did not self-identify	0	0	
В.	Age			
	14 - 18	29	2	
	19 - 21	20	1	
	22 - 24	12	0	
	25 - 34	0	0	
	35 - 44	0	0	
	45 - 54	0	0	
	55 - 64	0	0	
	65 and older	0	0	
C.	Race/Ethnicity 57			
	Ethnicity Hispanic or Latino	57	3	
	American Indian / Alaskan Native	0	0	
	Asian	0	0	
	African American / Black	0	0	
	Hawaiian Native / Other Pacific Islander	0	0	
	White Other	52	3	

D.	Veteran Status			
J.	Total Veterans	0		
	Served Less than 181 Days	0		
	Eligible Veteran	0		
		0		
	Other Eligible Person			
	Campaign Veteran	0		
	Disabled Veteran	0		
	Special Disabled Veteran	0		
	Recently Separated Veteran	0		
	Transitioning Service Member	0		
Ε.	Labor Force Status			
	Employed	7		
	Employed, but received notice of layoff or termination	0		
	Unemployed	54		
•.	School Status at Participation			
	In School, High School or Less	16		
	In School, Alternative School	0		
	In School Attending Post High School	3		
	Out-of-School, High School Dropout	13		
	Out-of-School, High School Grad	24		
	Not Attending School, Within Age of Compulsory School Attendance	5		
		3		
) .	Unemployment Insurance Status			
	Eligible Claimant, Referred by WPRS	0		
	Eligible Claimant, referred by REA/RESEA	0		
	Eligible Claimant, not referred by WPRS/RESEA	0		
	Exhaustee	0		
ł.	Barriers			
	Disabled	3		
	English Language Learner	0		
	Single Parent (including single pregnant women)	0		
	Displaced Homemaker	0		
	Offenders	0		
	Homeless	0		
	Runaway Youth	0		
	Pregnant / Parenting Youth	8		
	Youth Requires Additional Assistance	0		
	Youth Serious Barriers to Employment (WIA legacy)	0		
	Basic Literacy Skills Deficient	56		
	Youth in, or aged out of, Foster Care	0		
	Out of Home Placement			
		0		
	Eligible under Section 477 of the Social Security Act	0		
	American Indian/Alaskan Native	0		
	Hawaiian Native	0		
	Within 2 years of exhausting TANF lifetime eligibility	0		
	Facing Substantial Cultural Barriers	0		
	Eligible Migrant Seasonal Farmworkers as defined in WIOA Sec 167 (i)	0		
	Meets Governor's special barriers to employment	0		

Income / Public Assistance		
Low Income	60	
TANF	1	
SSI	0	
Receiving Social Security Disability Insurance Income (SSDI)	0	
State or Local Income-Based Public Assistance (General Assistance)	0	
Refugee Cash Assistance (WIA Legacy)	0	
Supplemental Nutrition Assistance Program (SNAP)	0	
Foster Child (State or Local Payments are Made)	0	
Youth living in the High-poverty Area	0	
Youth Receives or is Eligible to Receive Free or Reduced Lunch	0	

- Customer Group: Adult

- Region/LWDB : Southwestern Area Workforce Development Board

- Office: NMWC - Grant - Catron

- Age Selection:: Age at Participation

l	Participation Summary	Enrolled	Exited
A.	Total Participants	26	0
	Participants Carried In	23	0
	New Participants	3	0
В.	Eligible Youth 5% Exception		
	Youth 5% Exception	0	C
C.	In School / Out Of School Youth (Funding Definition)		
	In School Youth	0	C
	Out Of School Youth	0	C
D.	Program Exit Information		
	Entered Unsubsidized Employment		C
	Training Related Employment		C
	Entered Military Service		С
	Entered Qualified Apprenticeship		С
	Entered Post-Secondary Education		С
	Entered Advanced Training	1	C
	Individuals Attained Recognized Certificate/Diploma/Degree	1	0
	Individuals Attained High School Diploma/GED	1	0
	Returned to Secondary School		C
	Exits Excluded from Performance		C
	Other Exits		0
II.	Participation Characteristics Summary	Enrolled	Exited
A.	Gender		
	Female	19	0
	NA - L-	_	0
	Male	7	U
	Did not self-identify	0	0
В.			
В.	Did not self-identify		
B.	Did not self-identify Age	0	C
B.	Did not self-identify Age 14 - 18	0	C
B.	Did not self-identify Age 14 - 18 19 - 21	0 8	0 0
B.	Did not self-identify Age 14 - 18 19 - 21 22 - 24	0 8 8 4	C C C C C
B.	Did not self-identify Age 14 - 18 19 - 21 22 - 24 25 - 34	0 8 4 7	C C C C C
B.	Did not self-identify Age 14 - 18 19 - 21 22 - 24 25 - 34 35 - 44	0 8 4 7 6	
B.	Did not self-identify Age 14 - 18 19 - 21 22 - 24 25 - 34 35 - 44 45 - 54	0 8 4 7 6 1	C C C C C C C C C C C C C C C C C C C
B.	Did not self-identify Age 14 - 18 19 - 21 22 - 24 25 - 34 35 - 44 45 - 54 55 - 64	0 8 8 4 7 6 1	
	Did not self-identify Age 14 - 18 19 - 21 22 - 24 25 - 34 35 - 44 45 - 54 55 - 64 65 and older	0 8 8 4 7 6 1	C C C C C C C C C C C C C C C C C C C
	Did not self-identify Age 14 - 18 19 - 21 22 - 24 25 - 34 35 - 44 45 - 54 55 - 64 65 and older Race/Ethnicity	0 8 4 7 6 1 0	
	Did not self-identify Age 14 - 18 19 - 21 22 - 24 25 - 34 35 - 44 45 - 54 55 - 64 65 and older Race/Ethnicity Ethnicity Hispanic or Latino	0 8 4 7 6 1 0 0	
	Did not self-identify Age 14 - 18 19 - 21 22 - 24 25 - 34 35 - 44 45 - 54 55 - 64 65 and older Race/Ethnicity Ethnicity Hispanic or Latino American Indian / Alaskan Native	0 8 8 4 7 6 1 0 0	
	Did not self-identify Age 14 - 18 19 - 21 22 - 24 25 - 34 35 - 44 45 - 54 55 - 64 65 and older Race/Ethnicity Ethnicity Hispanic or Latino American Indian / Alaskan Native Asian	0 8 4 7 6 1 0 0	
	Age 14 - 18 19 - 21 22 - 24 25 - 34 35 - 44 45 - 54 55 - 64 65 and older Race/Ethnicity Ethnicity Hispanic or Latino American Indian / Alaskan Native Asian African American / Black	0 8 8 4 7 6 1 0 0	0

D.	Veteran Status			
D .	Total Veterans	3		
	Served Less than 181 Days	0		
	Eligible Veteran	3		
	Other Eligible Person	0		
	Campaign Veteran	1		
	Disabled Veteran	0		
	Special Disabled Veteran	1		
	Recently Separated Veteran	0		
	Transitioning Service Member	0		
E.	Labor Force Status			
	Employed	12		
	Employed, but received notice of layoff or termination	0		
	Unemployed	14		
F.	School Status at Participation			
	In School, High School or Less	1		
	In School, Alternative School	0		
	In School Attending Post High School	18		
	Out-of-School, High School Dropout	0		
	Out-of-School, High School Grad	7		
	Not Attending School, Within Age of Compulsory School Attendance	0		
G.	Unemployment Insurance Status	-		
G.	Eligible Claimant, Referred by WPRS	0		
	Eligible Claimant, referred by REA/RESEA	1		
	Eligible Claimant, not referred by WPRS/RESEA	1		
	Exhaustee	0		
H.	Barriers			
	Disabled	0		
	English Language Learner	0		
	Single Parent (including single pregnant women)	5		
	Displaced Homemaker	0		
	Offenders	0		
	Homeless	0		
	Runaway Youth	0		
	Pregnant / Parenting Youth	0		
	Youth Requires Additional Assistance	0		
	Youth Serious Barriers to Employment (WIA legacy)	0		
	Basic Literacy Skills Deficient	0		
	Youth in, or aged out of, Foster Care	0		
	Out of Home Placement	0		
	Eligible under Section 477 of the Social Security Act	0		
	American Indian/Alaskan Native	0		
	Hawaiian Native	0		
	Within 2 years of exhausting TANF lifetime eligibility	0		
	Facing Substantial Cultural Barriers	0		
	Eligible Migrant Seasonal Farmworkers as defined in WIOA Sec 167 (i)	0		
	Meets Governor's special barriers to employment	0		

Income / Public Assistance		
Low Income	19	С
TANF	3	C
SSI	0	(
Receiving Social Security Disability Insurance Income (SSDI)	0	(
State or Local Income-Based Public Assistance (General Assistance)	12	(
Refugee Cash Assistance (WIA Legacy)	0	(
Supplemental Nutrition Assistance Program (SNAP)	10	(
Foster Child (State or Local Payments are Made)	0	C
Youth living in the High-poverty Area	0	0
Youth Receives or is Eligible to Receive Free or Reduced Lunch	0	0

- Customer Group: Dislocated Worker

- Region/LWDB : Southwestern Area Workforce Development Board

- Office: NMWC - Grant - Catron

- Age Selection:: Age at Participation

I.	Participation Summary	Enrolled	Exited
A.	Total Participants	16	0
	Participants Carried In	11	0
	New Participants	5	0
В.	Eligible Youth 5% Exception		
	Youth 5% Exception	0	0
C.	In School / Out Of School Youth (Funding Definition)		
	In School Youth	0	0
	Out Of School Youth	0	0
D.	Program Exit Information		
	Entered Unsubsidized Employment		0
	Training Related Employment		0
	Entered Military Service		0
	Entered Qualified Apprenticeship		0
	Entered Post-Secondary Education		0
	Entered Advanced Training		0
	Individuals Attained Recognized Certificate/Diploma/Degree		0
	Individuals Attained High School Diploma/GED		0
	Returned to Secondary School		0
	Exits Excluded from Performance		0
	Other Exits		0
II.	Participation Characteristics Summary	Enrolled	Exited
A.	Gender		
	Female	10	0
	Male	6	0
	Did not self-identify	0	0
В.		١	
	Age	0	
	Age 14 - 18	0	0
			0
	14 - 18	0	
	14 - 18 19 - 21	0 2	0
	14 - 18 19 - 21 22 - 24	0 2 3	0
	14 - 18 19 - 21 22 - 24 25 - 34	0 2 3 4	0
	14 - 18 19 - 21 22 - 24 25 - 34 35 - 44	0 2 3 4 6	0 0 0
	14 - 18 19 - 21 22 - 24 25 - 34 35 - 44 45 - 54	0 2 3 4 6 1	0 0 0 0
C.	14 - 18 19 - 21 22 - 24 25 - 34 35 - 44 45 - 54 55 - 64	0 2 3 4 6 1	0 0 0 0 0
C.	14 - 18 19 - 21 22 - 24 25 - 34 35 - 44 45 - 54 55 - 64 65 and older	0 2 3 4 6 1	0 0 0 0 0
C.	14 - 18 19 - 21 22 - 24 25 - 34 35 - 44 45 - 54 55 - 64 65 and older Race/Ethnicity	0 2 3 4 6 1 0	0 0 0 0 0
C.	14 - 18 19 - 21 22 - 24 25 - 34 35 - 44 45 - 54 55 - 64 65 and older Race/Ethnicity Ethnicity Hispanic or Latino	0 2 3 4 6 1 0 0	0 0 0 0
C.	14 - 18 19 - 21 22 - 24 25 - 34 35 - 44 45 - 54 55 - 64 65 and older Race/Ethnicity Ethnicity Hispanic or Latino American Indian / Alaskan Native	0 2 3 4 6 1 0 0	0 0 0 0 0 0
C.	14 - 18 19 - 21 22 - 24 25 - 34 35 - 44 45 - 54 55 - 64 65 and older Race/Ethnicity Ethnicity Hispanic or Latino American Indian / Alaskan Native Asian	0 2 3 4 6 1 0 0	0 0 0 0 0 0 0
C.	14 - 18 19 - 21 22 - 24 25 - 34 35 - 44 45 - 54 55 - 64 65 and older Race/Ethnicity Ethnicity Hispanic or Latino American Indian / Alaskan Native Asian African American / Black	0 2 3 4 6 1 0 0	0 0 0 0 0 0 0

D.	Veteran Status			
	Total Veterans	1		
	Served Less than 181 Days	0		
	Eligible Veteran	1		
	Other Eligible Person	0		
	Campaign Veteran	0		
	Disabled Veteran	0		
	Special Disabled Veteran	0		
	Recently Separated Veteran	1		
	Transitioning Service Member	0		
	Labor Force Status			
•	Employed	2		
	Employed, but received notice of layoff or termination	0		
	The state of the s			
_	Unemployed	14		
•	School Status at Participation			
	In School, High School or Less	0		
	In School, Alternative School	0		
	In School Attending Post High School	6		
	Out-of-School, High School Dropout	1		
	Out-of-School, High School Grad	9		
	Not Attending School, Within Age of Compulsory School Attendance	0		
) .	Unemployment Insurance Status			
	Eligible Claimant, Referred by WPRS	1		
	Eligible Claimant, referred by REA/RESEA	1		
	Eligible Claimant, not referred by WPRS/RESEA	4		
	Exhaustee	0		
ł.	Barriers			
	Disabled	0		
	English Language Learner	0		
	Single Parent (including single pregnant women)	2		
		1		
	Displaced Homemaker	·		
	Offenders	0		
	Homeless	0		
	Runaway Youth	0		
	Pregnant / Parenting Youth	0		
	Youth Requires Additional Assistance	0		
	Youth Serious Barriers to Employment (WIA legacy)	0		
	Basic Literacy Skills Deficient	0		
	Youth in, or aged out of, Foster Care	0		
	Out of Home Placement	0		
	Eligible under Section 477 of the Social Security Act	0		
	American Indian/Alaskan Native	0		
	Hawaiian Native	0		
	Within 2 years of exhausting TANF lifetime eligibility	0		
	Facing Substantial Cultural Barriers	0		
	-			
	Eligible Migrant Seasonal Farmworkers as defined in WIOA Sec 167 (i)	0		
	Meets Governor's special barriers to employment	0		

Income / Public Assistance		
Low Income	13	(
TANF	0	(
SSI	0	(
Receiving Social Security Disability Insurance Income (SSDI)	0	(
State or Local Income-Based Public Assistance (General Assistance)	7	(
Refugee Cash Assistance (WIA Legacy)	0	(
Supplemental Nutrition Assistance Program (SNAP)	4	(
Foster Child (State or Local Payments are Made)	0	(
Youth living in the High-poverty Area	0	(
Youth Receives or is Eligible to Receive Free or Reduced Lunch	0	C

- Customer Group: Youth
- State Region: State Region 1

- Region/LWDB : Southwestern Area Workforce Development Board

- Office: NMWC-Youth - Grant
- Age Selection:: Age at Participation
- Filter by Date: Active

	- Date Range: 1/1/2022 - 3/31/202	2	
I.	Participation Summary	Enrolled	Exited
A.	Total Participants	32	4
	Participants Carried In	27	4
	New Participants	5	0
В.	Eligible Youth 5% Exception		
	Youth 5% Exception	0	0
C.	In School / Out Of School Youth (Funding Definition)		
	In School Youth	12	2
	Out Of School Youth	20	2
D.	Program Exit Information		
	Entered Unsubsidized Employment		0
	Training Related Employment		0
	Entered Military Service		0
	Entered Qualified Apprenticeship		0
	Entered Post-Secondary Education		0
	Entered Advanced Training		0
	Individuals Attained Recognized Certificate/Diploma/Degree		0
	Individuals Attained High School Diploma/GED		0
	Returned to Secondary School		0
	Exits Excluded from Performance		0
	Other Exits		4
II.	Participation Characteristics Summary	Enrolled	Exited
A.	Gender		
	le ,		
	Female	20	3
	Male	20	3
			1 0
В.	Male	11	1 0
В.	Male Did not self-identify	11	
В.	Male Did not self-identify Age	11	
В.	Male Did not self-identify Age 14 - 18	11 1	3
В.	Male Did not self-identify Age 14 - 18 19 - 21	21 7	3 1 0
B.	Male Did not self-identify Age 14 - 18 19 - 21 22 - 24	21 7	3 1 0
В.	Male Did not self-identify Age 14 - 18 19 - 21 22 - 24 25 - 34	21 7 4	3 1 0 0
B.	Male Did not self-identify Age 14 - 18 19 - 21 22 - 24 25 - 34 35 - 44	21 7 4 0	3 1 0 0 0
B.	Male Did not self-identify Age 14 - 18 19 - 21 22 - 24 25 - 34 35 - 44 45 - 54	11 1 21 7 4 0 0	3 1 0 0 0 0
В.	Male Did not self-identify Age 14 - 18 19 - 21 22 - 24 25 - 34 35 - 44 45 - 54 55 - 64	21 7 4 0 0	3 1 0 0 0 0
	Male Did not self-identify Age 14 - 18 19 - 21 22 - 24 25 - 34 35 - 44 45 - 54 55 - 64 65 and older	21 7 4 0 0	3 1 0 0 0 0 0
	Male Did not self-identify Age 14 - 18 19 - 21 22 - 24 25 - 34 35 - 44 45 - 54 55 - 64 65 and older Race/Ethnicity	21 7 4 0 0 0 0	3 1 0 0 0 0 0 0
	Male Did not self-identify Age 14 - 18 19 - 21 22 - 24 25 - 34 35 - 44 45 - 54 55 - 64 65 and older Race/Ethnicity Ethnicity Hispanic or Latino	21 7 4 0 0 0 0 0	3 1 0 0 0 0 0 0
	Male Did not self-identify Age 14 - 18 19 - 21 22 - 24 25 - 34 35 - 44 45 - 54 55 - 64 65 and older Race/Ethnicity Ethnicity Hispanic or Latino American Indian / Alaskan Native	11 1 21 7 4 0 0 0 0 0 0	1 0 0 0 0 0 0 0
	Male Did not self-identify Age 14 - 18 19 - 21 22 - 24 25 - 34 35 - 44 45 - 54 55 - 64 65 and older Race/Ethnicity Ethnicity Hispanic or Latino American Indian / Alaskan Native Asian	21 7 4 0 0 0 0 0 0	3 3 1 0 0 0 0 0 0 0 0
	Male Did not self-identify Age 14 - 18 19 - 21 22 - 24 25 - 34 35 - 44 45 - 54 55 - 64 65 and older Race/Ethnicity Ethnicity Hispanic or Latino American Indian / Alaskan Native Asian African American / Black	11 1 21 7 4 0 0 0 0 0 0 0 0	3 3 1 0 0 0 0 0 0 0 0
	Male Did not self-identify Age 14 - 18 19 - 21 22 - 24 25 - 34 35 - 44 45 - 54 55 - 64 65 and older Race/Ethnicity Ethnicity Hispanic or Latino American Indian / Alaskan Native Asian African American / Black Hawaiian Native / Other Pacific Islander	21 7 4 0 0 0 0 0 0 0 0	3 1 0 0 0 0 0 0 0 0 0 0 0 0 0 0 0 0 0 0

D.	Veteran Status			
υ. 	Total Veterans	0		
	Served Less than 181 Days	0		
	Eligible Veteran	0		
	Other Eligible Person	0		
	Campaign Veteran	0		
	Disabled Veteran	0		
	Special Disabled Veteran	0		
	Recently Separated Veteran	0		
	Transitioning Service Member	0		
E.	Labor Force Status			
	Employed	2		
	Employed, but received notice of layoff or termination	0		
	Unemployed	30		
F.	School Status at Participation			
	In School, High School or Less	11		
	In School, Alternative School	0		
	In School Attending Post High School	1		
	Out-of-School, High School Dropout	3		
	Out-of-School, High School Grad	13		
	Not Attending School, Within Age of Compulsory School Attendance	4		
) .	Unemployment Insurance Status			
	Eligible Claimant, Referred by WPRS	0		
	Eligible Claimant, referred by REA/RESEA	0		
	Eligible Claimant, not referred by WPRS/RESEA	0		
	Exhaustee	0		
ł.	Barriers			
	Disabled	0		
	English Language Learner	0		
	Single Parent (including single pregnant women)	0		
	Displaced Homemaker	0		
	Offenders	0		
	Homeless	0		
	Runaway Youth	0		
	Pregnant / Parenting Youth	2		
	Youth Requires Additional Assistance	0		
	Youth Serious Barriers to Employment (WIA legacy)	0		
	Basic Literacy Skills Deficient	31		
	Youth in, or aged out of, Foster Care	0		
	Out of Home Placement	0		
	Eligible under Section 477 of the Social Security Act	0		
	American Indian/Alaskan Native	0		
	Hawaiian Native	0		
	Within 2 years of exhausting TANF lifetime eligibility	0		
	Facing Substantial Cultural Barriers	0		
	Eligible Migrant Seasonal Farmworkers as defined in WIOA Sec 167 (i)	0		
	Meets Governor's special barriers to employment	0		

Income / Public Assistance		
Low Income	32	
TANF	0	
SSI	0	
Receiving Social Security Disability Insurance Income (SSDI)	0	
State or Local Income-Based Public Assistance (General Assistance)	0	
Refugee Cash Assistance (WIA Legacy)	0	
Supplemental Nutrition Assistance Program (SNAP)	0	
Foster Child (State or Local Payments are Made)	0	
Youth living in the High-poverty Area	0	
Youth Receives or is Eligible to Receive Free or Reduced Lunch	0	

- Customer Group: Youth

- State Region: State Region 1
- Region/LWDB: Southwestern Area Workforce Development Board

- Office: NMWC-Youth -Catron - Age Selection:: Age at Participation - Filter by Date: Active

	- Date Range: 1/1/2022 - 3/31/2022		
l.	Participation Summary	Enrolled	Exited
A.	Total Participants	0	0
	Participants Carried In	0	0
	New Participants	0	0
В.	Eligible Youth 5% Exception		
	Youth 5% Exception	0	C
C.	In School / Out Of School Youth (Funding Definition)		
	In School Youth	0	C
	Out Of School Youth	0	(
D.	Program Exit Information		
	Entered Unsubsidized Employment		C
	Training Related Employment		С
	Entered Military Service		С
	Entered Qualified Apprenticeship		C
	Entered Post-Secondary Education		C
	Entered Advanced Training		C
	Individuals Attained Recognized Certificate/Diploma/Degree		C
	Individuals Attained High School Diploma/GED		С
	Returned to Secondary School		(
	Exits Excluded from Performance	-	(
	Other Exits	-	(
II.	Participation Characteristics Summary	Enrolled	Exited
			LAILEU
A.	Gender	Linonea	LAILEG
A.		0	
A.	Gender		(
A.	Gender Female	0	C
A.	Gender Female Male Did not self-identify	0	C
	Gender Female Male	0	(
	Gender Female Male Did not self-identify Age	0 0	(
	Gender Female Male Did not self-identify Age 14 - 18	0 0 0	(
	Gender Female Male Did not self-identify Age 14 - 18 19 - 21	0 0 0	(((((((((((((((((((
	Gender Female Male Did not self-identify Age 14 - 18 19 - 21 22 - 24	0 0 0 0	(((((((((((((((((((
	Gender Female Male Did not self-identify Age 14 - 18 19 - 21 22 - 24 25 - 34	0 0 0 0	
	Gender Female Male Did not self-identify Age 14 - 18 19 - 21 22 - 24 25 - 34 35 - 44	0 0 0 0 0 0 0	
	Gender Female Male Did not self-identify Age 14 - 18 19 - 21 22 - 24 25 - 34 35 - 44 45 - 54	0 0 0 0 0 0 0 0	
B.	Gender Female Male Did not self-identify Age 14 - 18 19 - 21 22 - 24 25 - 34 35 - 44 45 - 54 55 - 64 65 and older	0 0 0 0 0 0 0 0 0	
	Gender Female Male Did not self-identify Age 14 - 18 19 - 21 22 - 24 25 - 34 35 - 44 45 - 54 55 - 64	0 0 0 0 0 0 0 0 0	
B.	Gender Female Male Did not self-identify Age 14 - 18 19 - 21 22 - 24 25 - 34 35 - 44 45 - 54 55 - 64 65 and older Race/Ethnicity	0 0 0 0 0 0 0 0 0 0	
B.	Female Male Did not self-identify Age 14 - 18 19 - 21 22 - 24 25 - 34 35 - 44 45 - 54 55 - 64 65 and older Race/Ethnicity Ethnicity Hispanic or Latino	0 0 0 0 0 0 0 0 0 0 0	
B.	Female Male Did not self-identify Age 14 - 18 19 - 21 22 - 24 25 - 34 35 - 44 45 - 54 55 - 64 65 and older Race/Ethnicity Ethnicity Hispanic or Latino American Indian / Alaskan Native Asian	0 0 0 0 0 0 0 0 0 0 0 0	
B.	Gender Female Male Did not self-identify Age 14 - 18 19 - 21 22 - 24 25 - 34 35 - 44 45 - 54 55 - 64 65 and older Race/Ethnicity Ethnicity Hispanic or Latino American Indian / Alaskan Native Asian African American / Black	0 0 0 0 0 0 0 0 0 0 0 0	
B.	Gender Female Male Did not self-identify Age 14 - 18 19 - 21 22 - 24 25 - 34 35 - 44 45 - 54 55 - 64 65 and older Race/Ethnicity Ethnicity Hispanic or Latino American Indian / Alaskan Native Asian African American / Black Hawaiian Native / Other Pacific Islander	0 0 0 0 0 0 0 0 0 0 0 0 0	0 0 0 0 0 0 0 0 0 0 0
B.	Gender Female Male Did not self-identify Age 14 - 18 19 - 21 22 - 24 25 - 34 35 - 44 45 - 54 55 - 64 65 and older Race/Ethnicity Ethnicity Hispanic or Latino American Indian / Alaskan Native Asian African American / Black	0 0 0 0 0 0 0 0 0 0 0 0	0 0 0 0 0 0 0 0 0 0 0 0 0

_	Voteron Status		44	
D.	Veteran Status			
	Total Veterans	0		
	Served Less than 181 Days	0		
	Eligible Veteran	0		
	Other Eligible Person	0		
	Campaign Veteran	0		
	Disabled Veteran	0		
	Special Disabled Veteran	0		
	Recently Separated Veteran	0		
	Transitioning Service Member	0		
E.	Labor Force Status			
	Employed	0		
	Employed, but received notice of layoff or termination	0		
	Unemployed	0		
F.	School Status at Participation			
	In School, High School or Less	0		
	In School, Alternative School	0		
	In School Attending Post High School	0		
	Out-of-School, High School Dropout	0		
	Out-of-School, High School Grad	0		
	Not Attending School, Within Age of Compulsory School Attendance	0		
_		0		
G.	Unemployment Insurance Status			
	Eligible Claimant, Referred by WPRS	0		
	Eligible Claimant, referred by REA/RESEA	0		
	Eligible Claimant, not referred by WPRS/RESEA	0		
	Exhaustee	0		
H.	Barriers			
	Disabled	0		
	English Language Learner	0		
	Single Parent (including single pregnant women)	0		
	Displaced Homemaker	0		
	Offenders	0		
	Homeless	0		
	Runaway Youth	0		
	Pregnant / Parenting Youth	0		
	Youth Requires Additional Assistance	0		
	Youth Serious Barriers to Employment (WIA legacy)	0		
	Basic Literacy Skills Deficient	0		
	Youth in, or aged out of, Foster Care	0		
	Out of Home Placement	0		
	Eligible under Section 477 of the Social Security Act	0		
	American Indian/Alaskan Native	0		
	Hawaiian Native	0		
	Within 2 years of exhausting TANF lifetime eligibility	0		
	Facing Substantial Cultural Barriers	0		
	Eligible Migrant Seasonal Farmworkers as defined in WIOA Sec 167 (i)	0		
	Meets Governor's special barriers to employment	0		

Incor	ne / Public Assistance		
Low In	ncome	0	
TANF		0	
SSI		0	
Receiv	ving Social Security Disability Insurance Income (SSDI)	0	
State	or Local Income-Based Public Assistance (General Assistance)	0	
Refug	ee Cash Assistance (WIA Legacy)	0	
Supple	emental Nutrition Assistance Program (SNAP)	0	
Foster	r Child (State or Local Payments are Made)	0	
Youth	living in the High-poverty Area	0	
Youth	Receives or is Eligible to Receive Free or Reduced Lunch	0	

- Customer Group: Adult

- Region/LWDB : Southwestern Area Workforce Development Board

- Office: NMWC - Luna - Hidalgo - Age Selection:: Age at Participation

	Participation Summary	Enrolled	Exited
A.	Total Participants	29	5
	Participants Carried In	22	5
	New Participants	7	C
В.	Eligible Youth 5% Exception		
	Youth 5% Exception	0	(
C.	In School / Out Of School Youth (Funding Definition)		
	In School Youth	0	(
	Out Of School Youth	0	(
D.	Program Exit Information		
	Entered Unsubsidized Employment		2
	Training Related Employment		2
	Entered Military Service		(
	Entered Qualified Apprenticeship		(
	Entered Post-Secondary Education		(
	Entered Advanced Training	i	(
	Individuals Attained Recognized Certificate/Diploma/Degree	i	(
	Individuals Attained High School Diploma/GED		(
	Returned to Secondary School		(
	Exits Excluded from Performance		(
	Other Exits		3
II.	Participation Characteristics Summary	Enrolled	Exited
A.	Gender		
	Female	27	5
	Male	2	(
	Male Did not self-identify	2	· ·
В.	Did not self-identify		
В.			(
В.	Did not self-identify Age	0	(
В.	Did not self-identify Age 14 - 18	0	(
В.	Did not self-identify Age 14 - 18 19 - 21	0 0 4	
В.	Did not self-identify Age 14 - 18 19 - 21 22 - 24	0 0 4	
В.	Did not self-identify Age 14 - 18 19 - 21 22 - 24 25 - 34	0 0 4 9 11	
В.	Did not self-identify Age 14 - 18 19 - 21 22 - 24 25 - 34 35 - 44	0 4 9 11 5	
B.	Did not self-identify Age 14 - 18 19 - 21 22 - 24 25 - 34 35 - 44 45 - 54	0 0 4 9 11 5	
	Did not self-identify Age 14 - 18 19 - 21 22 - 24 25 - 34 35 - 44 45 - 54 55 - 64 65 and older	0 4 9 11 5 0	
B. C.	Did not self-identify Age 14 - 18 19 - 21 22 - 24 25 - 34 35 - 44 45 - 54 55 - 64	0 4 9 11 5 0	
	Did not self-identify Age 14 - 18 19 - 21 22 - 24 25 - 34 35 - 44 45 - 54 55 - 64 65 and older Race/Ethnicity	0 4 9 11 5 0	
	Did not self-identify Age 14 - 18 19 - 21 22 - 24 25 - 34 35 - 44 45 - 54 55 - 64 65 and older Race/Ethnicity Ethnicity Hispanic or Latino	0 4 9 11 5 0 0	
	Did not self-identify Age 14 - 18 19 - 21 22 - 24 25 - 34 35 - 44 45 - 54 55 - 64 65 and older Race/Ethnicity Ethnicity Hispanic or Latino American Indian / Alaskan Native	0 4 9 11 5 0 0 0	
	Did not self-identify Age 14 - 18 19 - 21 22 - 24 25 - 34 35 - 44 45 - 54 55 - 64 65 and older Race/Ethnicity Ethnicity Hispanic or Latino American Indian / Alaskan Native Asian	0 4 9 111 5 0 0 0 25 0	
	Age 14 - 18 19 - 21 22 - 24 25 - 34 35 - 44 45 - 54 55 - 64 65 and older Race/Ethnicity Ethnicity Hispanic or Latino American Indian / Alaskan Native Asian African American / Black	0 0 4 9 11 5 0 0 0 0 25 0	() () () () () () () () () ()

D.	Veteran Status		
	Total Veterans	0	
	Served Less than 181 Days	0	
	Eligible Veteran	0	
	Other Eligible Person	0	
	Campaign Veteran	0	
	Disabled Veteran	0	
	Special Disabled Veteran	0	
	Recently Separated Veteran	0	
	Transitioning Service Member	0	
	-	0	
Ε	Labor Force Status		ı
	Employed	21	
	Employed, but received notice of layoff or termination	0	
	Unemployed	8	
F.	School Status at Participation		
	In School, High School or Less	0	
	In School, Alternative School	0	
	In School Attending Post High School	15	
	Out-of-School, High School Dropout	5	
	Out-of-School, High School Grad	9	
	Not Attending School, Within Age of Compulsory School Attendance	0	
3 .	Unemployment Insurance Status		
J.	Eligible Claimant, Referred by WPRS	0	
	Eligible Claimant, referred by REA/RESEA	0	
	Eligible Claimant, not referred by WPRS/RESEA	2	
	Exhaustee	0	
		0	
1 .	Barriers		ı
	Disabled	0	
	English Language Learner	0	
	Single Parent (including single pregnant women)	11	
	Displaced Homemaker	0	
	Offenders	1	
	Homeless	0	
	Runaway Youth	0	
	Pregnant / Parenting Youth	0	
	Youth Requires Additional Assistance	0	
	Youth Serious Barriers to Employment (WIA legacy)	0	
	Basic Literacy Skills Deficient	0	
	Youth in, or aged out of, Foster Care	0	
	Out of Home Placement	0	
	Eligible under Section 477 of the Social Security Act	0	
	American Indian/Alaskan Native	0	
	Hawaiian Native	0	
	Within 2 years of exhausting TANF lifetime eligibility	0	
	Facing Substantial Cultural Barriers	0	
	Eligible Migrant Seasonal Farmworkers as defined in WIOA Sec 167 (i)	0	
	()		

Income / Public Assistance		
Low Income	26	
TANF	0	
SSI	0	
Receiving Social Security Disability Insurance Income (SSDI)	0	
State or Local Income-Based Public Assistance (General Assistance)	23	
Refugee Cash Assistance (WIA Legacy)	0	
Supplemental Nutrition Assistance Program (SNAP)	8	
Foster Child (State or Local Payments are Made)	0	
Youth living in the High-poverty Area	0	
Youth Receives or is Eligible to Receive Free or Reduced Lunch	0	

- Customer Group: Dislocated Worker

- Region/LWDB : Southwestern Area Workforce Development Board

- Office: NMWC - Luna - Hidalgo

- Age Selection:: Age at Participation

I.	- Date Range: 1/1/2022 - 3/31/2022 Participation Summary	Enrolled	Exited
Α.	Total Participants	10	2
7 44	Participants Carried In	9	2
	New Participants	1	C
В.	Eligible Youth 5% Exception		
	Youth 5% Exception	0	C
C.	In School / Out Of School Youth (Funding Definition)		
	In School Youth	0	C
	Out Of School Youth	0	C
D.	Program Exit Information		
	Entered Unsubsidized Employment		1
	Training Related Employment		(
	Entered Military Service		C
	Entered Qualified Apprenticeship		C
	Entered Post-Secondary Education		C
	Entered Advanced Training		C
	Individuals Attained Recognized Certificate/Diploma/Degree		C
	Individuals Attained High School Diploma/GED		C
	Returned to Secondary School		C
	Exits Excluded from Performance		C
	Other Exits		1
II.	Participation Characteristics Summary	Enrolled	Exited
A.	Gender		
	Female	6	1
	Male	4	1
	Did not self-identify	0	C
В.	Age		
	14 - 18	0	C
	19 - 21	1	C
	22 - 24	0	C
	25 - 34	5	2
	35 - 44	3	C
	45 - 54	1	0
	55 - 64	0	O
	65 and older	0	C
C.	Race/Ethnicity		
	Ethnicity Hispanic or Latino	8	1
	American Indian / Alaskan Native	0	C
			C
	Asian	0	
	Asian African American / Black	0	
	African American / Black Hawaiian Native / Other Pacific Islander	0	С
	African American / Black	0	0 0

	luce and			
).	Veteran Status			
	Total Veterans	1		
	Served Less than 181 Days	0		
	Eligible Veteran	1		
	Other Eligible Person	0		
	Campaign Veteran	1		
	Disabled Veteran	0		
	Special Disabled Veteran	0		
	Recently Separated Veteran	0		
	Transitioning Service Member	0		
Ξ.	Labor Force Status			
	Employed	0		
	Employed, but received notice of layoff or termination	0		
	Unemployed	10		
=	School Status at Participation			
•	In School, High School or Less	0		
	In School, Alternative School	0		
	In School Attending Post High School	2		
	Out-of-School, High School Dropout	0		
	Out-of-School, High School Grad	8		
	Not Attending School, Within Age of Compulsory School Attendance	0		
€.	Unemployment Insurance Status			
	Eligible Claimant, Referred by WPRS	0		
	Eligible Claimant, referred by REA/RESEA	1		
	Eligible Claimant, not referred by WPRS/RESEA	8		
	Exhaustee	0		
1.	Barriers			
	Disabled	0		
	English Language Learner	0		
	Single Parent (including single pregnant women)	3		
	Displaced Homemaker	0		
	Offenders	0		
	Homeless	0		
	Tomeless			
	Punaway Vouth			
	Runaway Youth	0		
	Pregnant / Parenting Youth	0		
	Pregnant / Parenting Youth Youth Requires Additional Assistance	0 0		
	Pregnant / Parenting Youth Youth Requires Additional Assistance Youth Serious Barriers to Employment (WIA legacy)	0 0		
	Pregnant / Parenting Youth Youth Requires Additional Assistance Youth Serious Barriers to Employment (WIA legacy) Basic Literacy Skills Deficient	0 0 0 0		
	Pregnant / Parenting Youth Youth Requires Additional Assistance Youth Serious Barriers to Employment (WIA legacy) Basic Literacy Skills Deficient Youth in, or aged out of, Foster Care	0 0		
	Pregnant / Parenting Youth Youth Requires Additional Assistance Youth Serious Barriers to Employment (WIA legacy) Basic Literacy Skills Deficient	0 0 0 0		
	Pregnant / Parenting Youth Youth Requires Additional Assistance Youth Serious Barriers to Employment (WIA legacy) Basic Literacy Skills Deficient Youth in, or aged out of, Foster Care	0 0 0 0 0 0		
	Pregnant / Parenting Youth Youth Requires Additional Assistance Youth Serious Barriers to Employment (WIA legacy) Basic Literacy Skills Deficient Youth in, or aged out of, Foster Care Out of Home Placement	0 0 0 0 0 0		
	Pregnant / Parenting Youth Youth Requires Additional Assistance Youth Serious Barriers to Employment (WIA legacy) Basic Literacy Skills Deficient Youth in, or aged out of, Foster Care Out of Home Placement Eligible under Section 477 of the Social Security Act	0 0 0 0 0 0 0		
	Pregnant / Parenting Youth Youth Requires Additional Assistance Youth Serious Barriers to Employment (WIA legacy) Basic Literacy Skills Deficient Youth in, or aged out of, Foster Care Out of Home Placement Eligible under Section 477 of the Social Security Act American Indian/Alaskan Native	0 0 0 0 0 0 0 0		
	Pregnant / Parenting Youth Youth Requires Additional Assistance Youth Serious Barriers to Employment (WIA legacy) Basic Literacy Skills Deficient Youth in, or aged out of, Foster Care Out of Home Placement Eligible under Section 477 of the Social Security Act American Indian/Alaskan Native Hawaiian Native	0 0 0 0 0 0 0 0 0		
	Pregnant / Parenting Youth Youth Requires Additional Assistance Youth Serious Barriers to Employment (WIA legacy) Basic Literacy Skills Deficient Youth in, or aged out of, Foster Care Out of Home Placement Eligible under Section 477 of the Social Security Act American Indian/Alaskan Native Hawaiian Native Within 2 years of exhausting TANF lifetime eligibility	0 0 0 0 0 0 0 0 0 0		

Income / Public Assistance		
Low Income	10	
TANF	0	
SSI	0	
Receiving Social Security Disability Insurance Income (SSDI)	0	
State or Local Income-Based Public Assistance (General Assistance)	9	
Refugee Cash Assistance (WIA Legacy)	0	
Supplemental Nutrition Assistance Program (SNAP)	3	
Foster Child (State or Local Payments are Made)	0	
Youth living in the High-poverty Area	0	
Youth Receives or is Eligible to Receive Free or Reduced Lunch	0	

- Customer Group: Youth
- State Region: State Region 1

- Region/LWDB : Southwestern Area Workforce Development Board

- Office: NMWC-Youth-Luna County
- Age Selection:: Age at Participation
- Filter by Date: Active

	Participation Summary	Enrolled	Exited
A.	Total Participants	25	
	Participants Carried In	15	
	New Participants	10	
В.	Eligible Youth 5% Exception		
	Youth 5% Exception	0	
C.	In School / Out Of School Youth (Funding Definition)		
	In School Youth	6	
	Out Of School Youth	19	
D.	Program Exit Information		
	Entered Unsubsidized Employment		
	Training Related Employment		
	Entered Military Service		(
	Entered Qualified Apprenticeship		
	Entered Post-Secondary Education		
	Entered Advanced Training		
	Individuals Attained Recognized Certificate/Diploma/Degree		
	Individuals Attained High School Diploma/GED		
	Returned to Secondary School		
	Exits Excluded from Performance		
	Other Exits		
II.	Other Exits Participation Characteristics Summary	Enrolled	
		Enrolled	
	Participation Characteristics Summary	Enrolled	Exite
	Participation Characteristics Summary Gender		Exited
	Participation Characteristics Summary Gender Female	17	Exited
A.	Participation Characteristics Summary Gender Female Male	17 8	Exited
Α.	Participation Characteristics Summary Gender Female Male Did not self-identify	17 8	Exited
Α.	Participation Characteristics Summary Gender Female Male Did not self-identify Age	17 8 0	Exite
Α.	Participation Characteristics Summary Gender Female Male Did not self-identify Age 14 - 18	17 8 0	Exite
Α.	Participation Characteristics Summary Gender Female Male Did not self-identify Age 14 - 18 19 - 21	17 8 0	Exite
Α.	Participation Characteristics Summary Gender Female Male Did not self-identify Age 14 - 18 19 - 21 22 - 24	10 9 6	Exite
Α.	Participation Characteristics Summary Gender Female Male Did not self-identify Age 14 - 18 19 - 21 22 - 24 25 - 34	17 8 0 10 9 6	Exite
Α.	Participation Characteristics Summary Gender Female Male Did not self-identify Age 14 - 18 19 - 21 22 - 24 25 - 34 35 - 44	10 9 6	Exite
Α.	Participation Characteristics Summary Gender Female Male Did not self-identify Age 14 - 18 19 - 21 22 - 24 25 - 34 35 - 44 45 - 54	17 8 0 10 9 6 0 0	Exite
B.	Participation Characteristics Summary Gender Female Male Did not self-identify Age 14 - 18 19 - 21 22 - 24 25 - 34 35 - 44 45 - 54 55 - 64 65 and older	17 8 0 10 9 6 0 0 0	Exite
B.	Participation Characteristics Summary Gender Female Male Did not self-identify Age 14 - 18 19 - 21 22 - 24 25 - 34 35 - 44 45 - 54 55 - 64	17 8 0 10 9 6 0 0 0	Exite
B.	Participation Characteristics Summary Gender Female Male Did not self-identify Age 14 - 18 19 - 21 22 - 24 25 - 34 35 - 44 45 - 54 55 - 64 65 and older Race/Ethnicity	17 8 0 10 9 6 0 0 0	Exite
B.	Participation Characteristics Summary Gender Female Male Did not self-identify Age 14 - 18 19 - 21 22 - 24 25 - 34 35 - 44 45 - 54 55 - 64 65 and older Race/Ethnicity Ethnicity Hispanic or Latino	17 8 0 10 9 6 0 0 0 0 0	Exite
B.	Participation Characteristics Summary Gender Female Male Did not self-identify Age 14 - 18 19 - 21 22 - 24 25 - 34 35 - 44 45 - 54 55 - 64 65 and older Race/Ethnicity Ethnicity Hispanic or Latino American Indian / Alaskan Native	17 8 0 10 9 6 0 0 0 0 0	Exite
B.	Participation Characteristics Summary Gender Female Male Did not self-identify Age 14 - 18 19 - 21 22 - 24 25 - 34 35 - 44 45 - 54 55 - 64 65 and older Race/Ethnicity Ethnicity Hispanic or Latino American Indian / Alaskan Native Asian African American / Black	17 8 0 10 9 6 6 0 0 0 0 0	Exite
B.	Participation Characteristics Summary Gender Female Male Did not self-identify Age 14 - 18 19 - 21 22 - 24 25 - 34 35 - 44 45 - 54 55 - 64 65 and older Race/Ethnicity Ethnicity Hispanic or Latino American Indian / Alaskan Native Asian	17 8 0 10 9 6 0 0 0 0 0 0	Exite

D.	Veteran Status		•
υ.	Total Veterans	0	
	Served Less than 181 Days	0	
	Eligible Veteran	0	
	Other Eligible Person	0	
	Campaign Veteran	0	
	Disabled Veteran		
		0	
	Special Disabled Veteran	0	
	Recently Separated Veteran	0	
	Transitioning Service Member	0	
≣	Labor Force Status		
	Employed	2	
	Employed, but received notice of layoff or termination	0	
	Unemployed	23	
•.	School Status at Participation		
	In School, High School or Less	5	
	In School, Alternative School	0	
	In School Attending Post High School	1	
	Out-of-School, High School Dropout	7	
	Out-of-School, High School Grad	10	
	Not Attending School, Within Age of Compulsory School Attendance	2	
_			
) .	Unemployment Insurance Status Eligible Claimant, Referred by WPRS	0	
	Eligible Claimant, Referred by WFRS Eligible Claimant, referred by REA/RESEA	0	
	Eligible Claimant, not referred by WPRS/RESEA	0	
	Exhaustee	0	
ł.	Barriers		
	Disabled	0	
	English Language Learner	0	
	Single Parent (including single pregnant women)	0	
	Displaced Homemaker	0	
	Offenders	0	
	Homeless	0	
	Runaway Youth	1	
	Pregnant / Parenting Youth	6	
	Youth Requires Additional Assistance	0	
	Youth Serious Barriers to Employment (WIA legacy)	0	
	Basic Literacy Skills Deficient	24	
	Youth in, or aged out of, Foster Care	0	
	Out of Home Placement	0	
	Eligible under Section 477 of the Social Security Act	0	
	American Indian/Alaskan Native	0	
	Hawaiian Native	0	
	Within 2 years of exhausting TANF lifetime eligibility	0	
	Facing Substantial Cultural Barriers	0	
	Eligible Migrant Seasonal Farmworkers as defined in WIOA Sec 167 (i)	0	
	Meets Governor's special barriers to employment	0	

.	Income / Public Assistance		
L	Low Income	25	C
ī	TANF	0	C
5	SSI	0	0
F	Receiving Social Security Disability Insurance Income (SSDI)	0	0
5	State or Local Income-Based Public Assistance (General Assistance)	0	0
F	Refugee Cash Assistance (WIA Legacy)	0	0
5	Supplemental Nutrition Assistance Program (SNAP)	0	0
F	Foster Child (State or Local Payments are Made)	0	0
7	Youth living in the High-poverty Area	0	0
7	Youth Receives or is Eligible to Receive Free or Reduced Lunch	0	0

- Customer Group: Youth

- State Region: State Region 1

- Region/LWDB : Southwestern Area Workforce Development Board

- Office: NMWC-Youth - Hidalgo - Age Selection:: Age at Participation

I.	Participation Summary	Enrolled	Exited
A.	Total Participants	20	0
	Participants Carried In	16	0
	New Participants	4	0
В.	Eligible Youth 5% Exception		
	Youth 5% Exception	0	0
C.	In School / Out Of School Youth (Funding Definition)		
	In School Youth	7	0
	Out Of School Youth	13	0
D.	Program Exit Information		
	Entered Unsubsidized Employment		0
	Training Related Employment		0
	Entered Military Service		0
	Entered Qualified Apprenticeship		0
	Entered Post-Secondary Education		0
	Entered Advanced Training		0
	Individuals Attained Recognized Certificate/Diploma/Degree		0
	Individuals Attained High School Diploma/GED		0
	Returned to Secondary School		0
	Exits Excluded from Performance		0
	Other Exits		0
II.	Participation Characteristics Summary	Enrolled	Exited
A.	Gender		
	Female	4 =	_
	Temale	15	0
	Male	5	0
			0
В.	Male	5	0
В.	Male Did not self-identify	5	0
В.	Male Did not self-identify Age	5	0
B.	Male Did not self-identify Age 14 - 18	5 0	0
В.	Male Did not self-identify Age 14 - 18 19 - 21	5 0 11 3	0 0 0 0
В.	Male Did not self-identify Age 14 - 18 19 - 21 22 - 24	11 3 6	0 0 0 0
В.	Male Did not self-identify Age 14 - 18 19 - 21 22 - 24 25 - 34	5 0 11 3 6 0	0 0 0 0 0 0
B.	Male Did not self-identify Age 14 - 18 19 - 21 22 - 24 25 - 34 35 - 44 45 - 54 55 - 64	111 3 6 0	0 0 0 0 0 0
B.	Male Did not self-identify Age 14 - 18 19 - 21 22 - 24 25 - 34 35 - 44 45 - 54	5 0 11 3 6 0 0	0 0 0 0 0 0 0
В.	Male Did not self-identify Age 14 - 18 19 - 21 22 - 24 25 - 34 35 - 44 45 - 54 55 - 64 65 and older Race/Ethnicity	5 0 11 3 6 0 0 0	0 0 0 0 0 0 0
	Male Did not self-identify Age 14 - 18 19 - 21 22 - 24 25 - 34 35 - 44 45 - 54 55 - 64 65 and older Race/Ethnicity Ethnicity Hispanic or Latino	5 0 11 3 6 0 0 0	0 0 0 0 0 0 0
	Male Did not self-identify Age 14 - 18 19 - 21 22 - 24 25 - 34 35 - 44 45 - 54 55 - 64 65 and older Race/Ethnicity	5 0 11 3 6 0 0 0 0	0 0 0 0 0 0 0 0 0
	Male Did not self-identify Age 14 - 18 19 - 21 22 - 24 25 - 34 35 - 44 45 - 54 55 - 64 65 and older Race/Ethnicity Ethnicity Hispanic or Latino	5 0 111 3 6 0 0 0 0	0 0 0 0 0 0 0 0
	Male Did not self-identify Age 14 - 18 19 - 21 22 - 24 25 - 34 35 - 44 45 - 54 55 - 64 65 and older Race/Ethnicity Ethnicity Hispanic or Latino American Indian / Alaskan Native	5 0 11 3 6 0 0 0 0 0	0 0 0 0 0 0 0 0 0
	Male Did not self-identify Age 14 - 18 19 - 21 22 - 24 25 - 34 35 - 44 45 - 54 55 - 64 65 and older Race/Ethnicity Ethnicity Hispanic or Latino American Indian / Alaskan Native Asian	5 0 111 3 6 0 0 0 0 0 0	0 0 0 0 0 0 0 0 0 0
	Male Did not self-identify Age 14 - 18 19 - 21 22 - 24 25 - 34 35 - 44 45 - 54 55 - 64 65 and older Race/Ethnicity Ethnicity Hispanic or Latino American Indian / Alaskan Native Asian African American / Black	5 0 111 3 6 0 0 0 0 0 0 14 0 0	0 0 0 0 0 0 0 0 0 0 0

D.	Veteran Status		3
υ.	Total Veterans	0	
	Served Less than 181 Days	0	
	Eligible Veteran	0	
	Other Eligible Person	0	
	Campaign Veteran	0	
	Disabled Veteran	0	
	Special Disabled Veteran	0	
	Recently Separated Veteran	0	
	Transitioning Service Member	0	
E.	Labor Force Status		
	Employed	1	
	Employed, but received notice of layoff or termination	0	
	Unemployed	19	
F.	School Status at Participation		
	In School, High School or Less	7	
	In School, Alternative School	0	
	In School Attending Post High School	0	
	Out-of-School, High School Dropout	3	
	Out-of-School, High School Grad	10	
	Not Attending School, Within Age of Compulsory School Attendance	0	
G.	Unemployment Insurance Status		
G .	Eligible Claimant, Referred by WPRS	0	
	Eligible Claimant, referred by WFKS Eligible Claimant, referred by REA/RESEA	0	
	Eligible Claimant, not referred by WPRS/RESEA	0	
	Exhaustee	0	
Н.	Barriers		
	Disabled	2	
	English Language Learner	0	
	Single Parent (including single pregnant women)	0	
	Displaced Homemaker	0	
	Offenders	1	
	Homeless	0	
	Runaway Youth	1	
	Pregnant / Parenting Youth	2	
	Youth Requires Additional Assistance	0	
	Youth Serious Barriers to Employment (WIA legacy)	0	
	Basic Literacy Skills Deficient	20	
	Youth in, or aged out of, Foster Care	0	
	Out of Home Placement	0	
		0	
	Eligible under Section 477 of the Social Security Act		
	American Indian/Alaskan Native	0	
	Hawaiian Native	0	
	Within 2 years of exhausting TANF lifetime eligibility	0	
	Facing Substantial Cultural Barriers	0	
	Eligible Migrant Seasonal Farmworkers as defined in WIOA Sec 167 (i)	0	
	Meets Governor's special barriers to employment	0	

Income / Public Assistance		
Low Income	20	C
TANF	0	C
SSI	0	C
Receiving Social Security Disability Insurance Income (SSDI)	0	0
State or Local Income-Based Public Assistance (General Assistance)	0	0
Refugee Cash Assistance (WIA Legacy)	0	0
Supplemental Nutrition Assistance Program (SNAP)	0	0
Foster Child (State or Local Payments are Made)	0	0
Youth living in the High-poverty Area	0	0
Youth Receives or is Eligible to Receive Free or Reduced Lunch	0	0

- Customer Group: Adult

- Region/LWDB : Southwestern Area Workforce Development Board

- Office: NMWC - Sierra
- Age Selection:: Age at Participation
- Filter by Date: Active

- Date Range: 1/1/2022 - 3/31/2022

l.	Participation Summary	Enrolled	Exited
A.	Total Participants	4	0
	Participants Carried In	3	0
	New Participants	1	0
В.	Eligible Youth 5% Exception		
	Youth 5% Exception	0	0
C.	In School / Out Of School Youth (Funding Definition)	·	
	In School Youth	0	0
	Out Of School Youth	0	0
D.	Program Exit Information		
	Entered Unsubsidized Employment		0
	Training Related Employment		0
	Entered Military Service		0
	Entered Qualified Apprenticeship		0
	Entered Post-Secondary Education		0
	Entered Advanced Training		0
	Individuals Attained Recognized Certificate/Diploma/Degree		0
	Individuals Attained High School Diploma/GED		0
	Returned to Secondary School		0
	Exits Excluded from Performance		0
	Other Exits		0
II.	Participation Characteristics Summary	Enrolled	Exited
A.	Gender		
	Female	1	0
	Male	3	0
	Did not self-identify	-	
В.	,	0	0
	Age	0	0
	Age 14 - 18	0	0
	Age		
	Age 14 - 18 19 - 21 22 - 24	0	0
	Age 14 - 18 19 - 21 22 - 24 25 - 34	0 0	0
	Age 14 - 18 19 - 21 22 - 24	0 0	0 0
	Age 14 - 18 19 - 21 22 - 24 25 - 34	0 0 0 0 2	0 0
	Age 14 - 18 19 - 21 22 - 24 25 - 34 35 - 44 45 - 54 55 - 64	0 0 0 0 2 1	0 0 0
	Age 14 - 18 19 - 21 22 - 24 25 - 34 35 - 44 45 - 54	0 0 0 0 2 1 1 1	0 0 0 0 0
C.	Age 14 - 18 19 - 21 22 - 24 25 - 34 35 - 44 45 - 54 55 - 64 65 and older Race/Ethnicity	0 0 0 2 1 1	0 0 0 0 0 0
C.	Age 14 - 18 19 - 21 22 - 24 25 - 34 35 - 44 45 - 54 55 - 64 65 and older Race/Ethnicity Ethnicity Hispanic or Latino	0 0 0 2 1 1	0 0 0 0 0 0
C.	Age 14 - 18 19 - 21 22 - 24 25 - 34 35 - 44 45 - 54 55 - 64 65 and older Race/Ethnicity	0 0 0 2 1 1 0	C C C C C C C C C C C C C C C C C C C
C.	Age 14 - 18 19 - 21 22 - 24 25 - 34 35 - 44 45 - 54 55 - 64 65 and older Race/Ethnicity Ethnicity Hispanic or Latino	0 0 0 2 1 1 0 0	
C.	Age 14 - 18 19 - 21 22 - 24 25 - 34 35 - 44 45 - 54 55 - 64 65 and older Race/Ethnicity Ethnicity Hispanic or Latino American Indian / Alaskan Native	0 0 0 2 1 1 0 0	
C.	Age 14 - 18 19 - 21 22 - 24 25 - 34 35 - 44 45 - 54 55 - 64 65 and older Race/Ethnicity Ethnicity Hispanic or Latino American Indian / Alaskan Native Asian	0 0 0 2 1 1 1 0 0	
C.	Age 14 - 18 19 - 21 22 - 24 25 - 34 35 - 44 45 - 54 55 - 64 65 and older Race/Ethnicity Ethnicity Hispanic or Latino American Indian / Alaskan Native Asian African American / Black	0 0 0 2 1 1 0 0 0	C C C C C C C C C C C C C C C C C C C

D.	Veteran Status		
	Total Veterans	0	
	Served Less than 181 Days	0	
	Eligible Veteran	0	
	Other Eligible Person	0	
	Campaign Veteran	0	
	Disabled Veteran	0	
	Special Disabled Veteran	0	
	Recently Separated Veteran	0	
	Transitioning Service Member	0	
	Labor Force Status		
Ε.	Employed	4	I
	Employed, but received notice of layoff or termination	0	
	<u> </u>		
	Unemployed	0	
F	School Status at Participation		
	In School, High School or Less	0	
	In School, Alternative School	0	
	In School Attending Post High School	1	
	Out-of-School, High School Dropout	0	
	Out-of-School, High School Grad	3	
	Not Attending School, Within Age of Compulsory School Attendance	0	
3 .	Unemployment Insurance Status		
	Eligible Claimant, Referred by WPRS	0	
	Eligible Claimant, referred by REA/RESEA	0	
	Eligible Claimant, not referred by WPRS/RESEA	0	
	Exhaustee	0	
Н.	Barriers		<u> </u>
••	Disabled	0	
	English Language Learner	0	
	Single Parent (including single pregnant women)	0	
	Single Parent (including single pregnant women)	0	
	Displaced Homemaker	0	
	Displaced Homemaker Offenders	0	
	Displaced Homemaker Offenders Homeless	0 1	
	Displaced Homemaker Offenders Homeless Runaway Youth	0 1 0 0	
	Displaced Homemaker Offenders Homeless Runaway Youth Pregnant / Parenting Youth	0 1 0 0	
	Displaced Homemaker Offenders Homeless Runaway Youth Pregnant / Parenting Youth Youth Requires Additional Assistance	0 1 0 0 0	
	Displaced Homemaker Offenders Homeless Runaway Youth Pregnant / Parenting Youth	0 1 0 0	
	Displaced Homemaker Offenders Homeless Runaway Youth Pregnant / Parenting Youth Youth Requires Additional Assistance	0 1 0 0 0	
	Displaced Homemaker Offenders Homeless Runaway Youth Pregnant / Parenting Youth Youth Requires Additional Assistance Youth Serious Barriers to Employment (WIA legacy)	0 1 0 0 0 0	
	Displaced Homemaker Offenders Homeless Runaway Youth Pregnant / Parenting Youth Youth Requires Additional Assistance Youth Serious Barriers to Employment (WIA legacy) Basic Literacy Skills Deficient	0 1 0 0 0 0 0	
	Displaced Homemaker Offenders Homeless Runaway Youth Pregnant / Parenting Youth Youth Requires Additional Assistance Youth Serious Barriers to Employment (WIA legacy) Basic Literacy Skills Deficient Youth in, or aged out of, Foster Care	0 1 0 0 0 0 0 0	
	Displaced Homemaker Offenders Homeless Runaway Youth Pregnant / Parenting Youth Youth Requires Additional Assistance Youth Serious Barriers to Employment (WIA legacy) Basic Literacy Skills Deficient Youth in, or aged out of, Foster Care Out of Home Placement	0 1 0 0 0 0 0 0 1	
	Displaced Homemaker Offenders Homeless Runaway Youth Pregnant / Parenting Youth Youth Requires Additional Assistance Youth Serious Barriers to Employment (WIA legacy) Basic Literacy Skills Deficient Youth in, or aged out of, Foster Care Out of Home Placement Eligible under Section 477 of the Social Security Act	0 1 0 0 0 0 0 0 1 1 0 0	
	Displaced Homemaker Offenders Homeless Runaway Youth Pregnant / Parenting Youth Youth Requires Additional Assistance Youth Serious Barriers to Employment (WIA legacy) Basic Literacy Skills Deficient Youth in, or aged out of, Foster Care Out of Home Placement Eligible under Section 477 of the Social Security Act American Indian/Alaskan Native Hawaiian Native	0 1 0 0 0 0 0 0 1 0 0 0	
	Displaced Homemaker Offenders Homeless Runaway Youth Pregnant / Parenting Youth Youth Requires Additional Assistance Youth Serious Barriers to Employment (WIA legacy) Basic Literacy Skills Deficient Youth in, or aged out of, Foster Care Out of Home Placement Eligible under Section 477 of the Social Security Act American Indian/Alaskan Native Hawaiian Native Within 2 years of exhausting TANF lifetime eligibility	0 1 0 0 0 0 0 1 1 0 0 0 0	
	Displaced Homemaker Offenders Homeless Runaway Youth Pregnant / Parenting Youth Youth Requires Additional Assistance Youth Serious Barriers to Employment (WIA legacy) Basic Literacy Skills Deficient Youth in, or aged out of, Foster Care Out of Home Placement Eligible under Section 477 of the Social Security Act American Indian/Alaskan Native Hawaiian Native	0 1 0 0 0 0 0 0 1 1 0 0 0	

Income / Public Assistance		
Low Income	4	
TANF	0	
SSI	0	
Receiving Social Security Disability Insurance Income (SSDI)	0	
State or Local Income-Based Public Assistance (General Assistance)	3	
Refugee Cash Assistance (WIA Legacy)	0	
Supplemental Nutrition Assistance Program (SNAP)	1	
Foster Child (State or Local Payments are Made)	0	
Youth living in the High-poverty Area	0	
Youth Receives or is Eligible to Receive Free or Reduced Lunch	0	

- Customer Group: Dislocated Worker

- Region/LWDB : Southwestern Area Workforce Development Board

- Office: NMWC - Sierra
- Age Selection:: Age at Participation
- Filter by Date: Active

- Date Range: 1/1/2022 - 3/31/2022

I.	Participation Summary	Enrolled	Exited
A.	Total Participants	0	(
	Participants Carried In	0	
	New Participants	0	1
В.	Eligible Youth 5% Exception		
	Youth 5% Exception	0	
C.	In School / Out Of School Youth (Funding Definition)		
	In School Youth	0	
	Out Of School Youth	0	
D.	Program Exit Information		
	Entered Unsubsidized Employment		
	Training Related Employment		(
	Entered Military Service		(
	Entered Qualified Apprenticeship		
	Entered Post-Secondary Education		(
	Entered Advanced Training		(
	Individuals Attained Recognized Certificate/Diploma/Degree		(
	Individuals Attained High School Diploma/GED		(
	Returned to Secondary School		(
	Exits Excluded from Performance		(
	Other Exits		(
II.	Participation Characteristics Summary	Enrolled	Exited
A.	Gender		
	Female	0	(
	Male	0	(
	Male Did not self-identify	0	
В.			
В.	Did not self-identify		
В.	Did not self-identify Age	0	(
B.	Did not self-identify Age 14 - 18	0	1
В.	Did not self-identify Age 14 - 18 19 - 21	0 0	
B.	Did not self-identify Age 14 - 18 19 - 21 22 - 24	0 0 0	
В.	Did not self-identify Age 14 - 18 19 - 21 22 - 24 25 - 34	0 0 0 0 0	
B.	Did not self-identify Age 14 - 18 19 - 21 22 - 24 25 - 34 35 - 44	0 0 0 0 0	
B.	Did not self-identify Age 14 - 18 19 - 21 22 - 24 25 - 34 35 - 44 45 - 54	0 0 0 0 0 0 0	
В.	Did not self-identify Age 14 - 18 19 - 21 22 - 24 25 - 34 35 - 44 45 - 54 55 - 64	0 0 0 0 0 0	
	Did not self-identify Age 14 - 18 19 - 21 22 - 24 25 - 34 35 - 44 45 - 54 55 - 64 65 and older	0 0 0 0 0 0	
	Did not self-identify Age 14 - 18 19 - 21 22 - 24 25 - 34 35 - 44 45 - 54 55 - 64 65 and older Race/Ethnicity	0 0 0 0 0 0 0 0	
	Did not self-identify Age 14 - 18 19 - 21 22 - 24 25 - 34 35 - 44 45 - 54 55 - 64 65 and older Race/Ethnicity Ethnicity Hispanic or Latino	0 0 0 0 0 0 0 0 0	
	Did not self-identify Age 14 - 18 19 - 21 22 - 24 25 - 34 35 - 44 45 - 54 55 - 64 65 and older Race/Ethnicity Ethnicity Hispanic or Latino American Indian / Alaskan Native	0 0 0 0 0 0 0 0 0	
	Did not self-identify Age 14 - 18 19 - 21 22 - 24 25 - 34 35 - 44 45 - 54 55 - 64 65 and older Race/Ethnicity Ethnicity Hispanic or Latino American Indian / Alaskan Native Asian		
	Did not self-identify Age 14 - 18 19 - 21 22 - 24 25 - 34 35 - 44 45 - 54 55 - 64 65 and older Race/Ethnicity Ethnicity Hispanic or Latino American Indian / Alaskan Native Asian African American / Black	0 0 0 0 0 0 0 0 0 0	

D.	Veteran Status		
	Total Veterans	0	0
	Served Less than 181 Days	0	(
	Eligible Veteran	0	(
	Other Eligible Person	0	
	Campaign Veteran	0	
	Disabled Veteran	0	
	Special Disabled Veteran	0	
	Recently Separated Veteran	0	
	Transitioning Service Member	0	
	-	0	'
E.	Labor Force Status		
	Employed	0	
	Employed, but received notice of layoff or termination	0	
	Unemployed	0	
F.	School Status at Participation		
	In School, High School or Less	0	(
	In School, Alternative School	0	(
	In School Attending Post High School	0	(
	Out-of-School, High School Dropout	0	(
	Out-of-School, High School Grad	0	(
	Not Attending School, Within Age of Compulsory School Attendance	0	(
G.	Unemployment Insurance Status		
	Eligible Claimant, Referred by WPRS	0	(
	Eligible Claimant, referred by REA/RESEA	0	(
	Eligible Claimant, not referred by WPRS/RESEA	0	(
	Exhaustee	0	(
Н.	Barriers		
11.	Disabled	0	
	English Language Learner	0	
	Single Parent (including single pregnant women)	0	
	Displaced Homemaker	0	
		0	
	Offenders		
	Homeless	0	
	Runaway Youth	0	
	Pregnant / Parenting Youth	0	
	Youth Requires Additional Assistance	0	
	Youth Serious Barriers to Employment (WIA legacy)	0	
	Basic Literacy Skills Deficient	0	(
	Youth in, or aged out of, Foster Care	0	(
	Out of Home Placement	0	(
	Eligible under Section 477 of the Social Security Act	0	(
	American Indian/Alaskan Native	0	(
	Hawaiian Native	0	(
	Within 2 years of exhausting TANF lifetime eligibility	0	(
	Facing Substantial Cultural Barriers	0	(
	Eligible Migrant Seasonal Farmworkers as defined in WIOA Sec 167 (i)	0	(
	Meets Governor's special barriers to employment	0	
	p		<u> </u>

Income / Public Assistance				
Low Income		0	C	
TANF		0	C	
SSI		0	C	
Receiving Social Security Disability Insuran	ce Income (SSDI)	0	C	
State or Local Income-Based Public Assista	ance (General Assistance)	0	C	
Refugee Cash Assistance (WIA Legacy)		0	0	
Supplemental Nutrition Assistance Program	n (SNAP)	0	0	
Foster Child (State or Local Payments are	Made)	0	0	
Youth living in the High-poverty Area		0	0	
Youth Receives or is Eligible to Receive Fre	ee or Reduced Lunch	0	0	

- Customer Group: Youth
- State Region: State Region 1

- Region/LWDB : Southwestern Area Workforce Development Board

- Office: NMWC-Youth -Sierra
- Age Selection:: Age at Participation
- Filter by Date: Active

	- Date Range: 1/1/2022 - 3/31/2022		
l.	Participation Summary	Enrolled	Exited
A.	Total Participants	17	1
	Participants Carried In	10	1
	New Participants	7	O
В.	Eligible Youth 5% Exception		
	Youth 5% Exception	0	C
C.	In School / Out Of School Youth (Funding Definition)		
	In School Youth	4	0
	Out Of School Youth	13	1
D.	Program Exit Information		
	Entered Unsubsidized Employment		C
	Training Related Employment		C
	Entered Military Service		C
	Entered Qualified Apprenticeship		0
	Entered Post-Secondary Education		0
	Entered Advanced Training		0
	Individuals Attained Recognized Certificate/Diploma/Degree		C
	Individuals Attained High School Diploma/GED		0
	Returned to Secondary School		C
	Exits Excluded from Performance		C
	Other Exits		1
II.	Participation Characteristics Summary	Enrolled	Exited
A.	Gender		
	Female	9	1
	Male	8	0
	Did not self-identify	0	0
В.	Age		
	14 - 18	8	1
	19 - 21	4	C
	19 - 21 22 - 24	5	-
			0
	22 - 24	5	C
	22 - 24 25 - 34	5	0
	22 - 24 25 - 34 35 - 44	5 0	0 0
	22 - 24 25 - 34 35 - 44 45 - 54	5 0 0	C C C C
C.	22 - 24 25 - 34 35 - 44 45 - 54 55 - 64	5 0 0 0	C C C C
C.	22 - 24 25 - 34 35 - 44 45 - 54 55 - 64 65 and older	5 0 0 0	C C C C C C C C C C C C C C C C C C C
C.	22 - 24 25 - 34 35 - 44 45 - 54 55 - 64 65 and older Race/Ethnicity	5 0 0 0 0 0	C C C C C C C C C C C C C C C C C C C
C.	22 - 24 25 - 34 35 - 44 45 - 54 55 - 64 65 and older Race/Ethnicity Ethnicity Hispanic or Latino	5 0 0 0 0 0	0 0 0 0 0 0
C.	22 - 24 25 - 34 35 - 44 45 - 54 55 - 64 65 and older Race/Ethnicity Ethnicity Hispanic or Latino American Indian / Alaskan Native	5 0 0 0 0 0 0	0 0 0 0 0 0 0
C.	22 - 24 25 - 34 35 - 44 45 - 54 55 - 64 65 and older Race/Ethnicity Ethnicity Hispanic or Latino American Indian / Alaskan Native Asian	5 0 0 0 0 0 0	0 0 0 0 0 0 1
C.	22 - 24 25 - 34 35 - 44 45 - 54 55 - 64 65 and older Race/Ethnicity Ethnicity Hispanic or Latino American Indian / Alaskan Native Asian African American / Black	5 0 0 0 0 0 0 8 0 0 0	0 0 0 0 0 0 1
C.	22 - 24 25 - 34 35 - 44 45 - 54 55 - 64 65 and older Race/Ethnicity Ethnicity Hispanic or Latino American Indian / Alaskan Native Asian African American / Black Hawaiian Native / Other Pacific Islander	5 0 0 0 0 0 0 8 8 0 0 0	0 0 0 0 1 1 0 0 0

).	Veteran Status			
	Total Veterans	0		
	Served Less than 181 Days	0		
	Eligible Veteran	0		
	Other Eligible Person	0		
	Campaign Veteran	0		
	Disabled Veteran	0		
	Special Disabled Veteran	0		
	Recently Separated Veteran	0		
	Transitioning Service Member	0		
	Labor Force Status			
••	Employed	2		
	Employed, but received notice of layoff or termination	0		
	Unemployed	15		
_		13		
	School Status at Participation			
	In School, High School or Less	4		
	In School, Alternative School	0		
	In School Attending Post High School	0		
	Out-of-School, High School Dropout	4		
	Out-of-School, High School Grad	8		
	Not Attending School, Within Age of Compulsory School Attendance	1		
) .	Unemployment Insurance Status			
	Eligible Claimant, Referred by WPRS	0		
	Eligible Claimant, referred by REA/RESEA	0		
	Eligible Claimant, not referred by WPRS/RESEA	0		
	Exhaustee	0		
1.	Barriers	<u> </u>		
	Disabled	0		
	English Language Learner	0		
	Single Parent (including single pregnant women)	0		
	Displaced Homemaker	0		
	Offenders	2		
	Homeless	0		
	Runaway Youth	0		
	Pregnant / Parenting Youth	0		
	Youth Requires Additional Assistance	0		
	Youth Serious Barriers to Employment (WIA legacy)	0		
	Basic Literacy Skills Deficient	16		
	Youth in, or aged out of, Foster Care	0		
	Out of Home Placement	0		
	Eligible under Section 477 of the Social Security Act	0		
		0		
	American Indian/Alaskan Native	1		
	American Indian/Alaskan Native Hawaiian Native	0		
		0		
	Hawaiian Native			
	Hawaiian Native Within 2 years of exhausting TANF lifetime eligibility	0		

Income / Public Assistance				
Low Income	17	1		
TANF	0	(
SSI	0	(
Receiving Social Security Disability Insurance Income (SSDI)	0	C		
State or Local Income-Based Public Assistance (General Assistance)	0	(
Refugee Cash Assistance (WIA Legacy)	0	C		
Supplemental Nutrition Assistance Program (SNAP)	2	C		
Foster Child (State or Local Payments are Made)	0	C		
Youth living in the High-poverty Area	0	C		
Youth Receives or is Eligible to Receive Free or Reduced Lunch	0	C		

- Customer Group: Adult

- Region/LWDB : Southwestern Area Workforce Development Board

- Office: NMWC - Socorro - Age Selection:: Age at Participation

I.	Participation Summary	Enrolled	Exited
A.	Total Participants	18	1
	Participants Carried In	14	1
	New Participants	4	0
В.	Eligible Youth 5% Exception		
	Youth 5% Exception	0	C
C.	In School / Out Of School Youth (Funding Definition)		
	In School Youth	0	0
	Out Of School Youth	1	0
D.	Program Exit Information		
	Entered Unsubsidized Employment		1
	Training Related Employment		1
	Entered Military Service		0
	Entered Qualified Apprenticeship		0
	Entered Post-Secondary Education		0
	Entered Advanced Training		0
	Individuals Attained Recognized Certificate/Diploma/Degree		0
	Individuals Attained High School Diploma/GED		0
	Returned to Secondary School		0
	Exits Excluded from Performance		0
	Other Exits		0
II.	Participation Characteristics Summary	Enrolled	Exited
A.	Gender		
	Female	12	0
	Male	6	1
	Did not self-identify		
В.	Did not sen-identity	0	0
	Age	0	0
	·	0	0
	Age		
	Age 14 - 18	0	0
	Age 14 - 18 19 - 21	0 2	0
	Age 14 - 18 19 - 21 22 - 24	0 2 1	0 0 0
	Age 14 - 18 19 - 21 22 - 24 25 - 34	0 2 1 12	0 0
	Age 14 - 18 19 - 21 22 - 24 25 - 34 35 - 44	0 2 1 1 12 2	0 0 0 1 0 0 0
	Age 14 - 18 19 - 21 22 - 24 25 - 34 35 - 44 45 - 54	0 2 1 12 2 0	0 0 0 1
C.	Age 14 - 18 19 - 21 22 - 24 25 - 34 35 - 44 45 - 54 55 - 64	0 2 1 12 2 0 0	0 0 0 0 0 0
C.	Age 14 - 18 19 - 21 22 - 24 25 - 34 35 - 44 45 - 54 55 - 64 65 and older Race/Ethnicity Ethnicity Hispanic or Latino	0 2 1 12 2 0 0	0 0 0 1 1 0
C.	Age 14 - 18 19 - 21 22 - 24 25 - 34 35 - 44 45 - 54 55 - 64 65 and older Race/Ethnicity	0 2 1 12 2 0 1	0 0 0 0 0 0
C.	Age 14 - 18 19 - 21 22 - 24 25 - 34 35 - 44 45 - 54 55 - 64 65 and older Race/Ethnicity Ethnicity Hispanic or Latino	0 2 1 12 2 0 1 1 0	C C C C C C C C C C C C C C C C C C C
C.	Age 14 - 18 19 - 21 22 - 24 25 - 34 35 - 44 45 - 54 55 - 64 65 and older Race/Ethnicity Ethnicity Hispanic or Latino American Indian / Alaskan Native	0 2 1 12 2 0 1 0	C C C C C C C C C C C C C C C C C C C
C.	Age 14 - 18 19 - 21 22 - 24 25 - 34 35 - 44 45 - 54 55 - 64 65 and older Race/Ethnicity Ethnicity Hispanic or Latino American Indian / Alaskan Native Asian	0 2 1 12 2 0 0 1 0	C C C C C C C C C C C C C C C C C C C
C.	Age 14 - 18 19 - 21 22 - 24 25 - 34 35 - 44 45 - 54 55 - 64 65 and older Race/Ethnicity Ethnicity Hispanic or Latino American Indian / Alaskan Native Asian African American / Black	0 2 1 12 2 0 1 0 1 0	0 0 0 1 1 0 0 0

D.	Veteran Status		
	Total Veterans	0	0
	Served Less than 181 Days	0	(
	Eligible Veteran	0	(
	Other Eligible Person	0	(
	Campaign Veteran	0	(
	Disabled Veteran	0	(
	Special Disabled Veteran	0	(
	Recently Separated Veteran	0	(
	Transitioning Service Member	0	(
E.	Labor Force Status		
	Employed	12	1
	Employed, but received notice of layoff or termination	0	(
	Unemployed	6	(
F.	School Status at Participation		
	In School, High School or Less	0	(
	In School, Alternative School	0	
	In School Attending Post High School	6	
	Out-of-School, High School Dropout	0	(
	Out-of-School, High School Grad	12	(
	Not Attending School, Within Age of Compulsory School Attendance	0	
_	Unemployment Insurance Status		
G.	Eligible Claimant, Referred by WPRS	0	(
	Eligible Claimant, referred by WT KS Eligible Claimant, referred by REA/RESEA	0	
	Eligible Claimant, not referred by WPRS/RESEA	0	
	Exhaustee	0	
		U	(
Н.	Barriers Disabled	4	(
		1	
	English Language Learner	0	(
		0	
	Single Parent (including single pregnant women)	3	
	Displaced Homemaker	0	(
	Displaced Homemaker Offenders	0	(
	Displaced Homemaker Offenders Homeless	0 0 1	(
	Displaced Homemaker Offenders Homeless Runaway Youth	0 0 1 0	(
	Displaced Homemaker Offenders Homeless Runaway Youth Pregnant / Parenting Youth	0 0 1 0 0	(
	Displaced Homemaker Offenders Homeless Runaway Youth Pregnant / Parenting Youth Youth Requires Additional Assistance	0 0 1 0 0 0	
	Displaced Homemaker Offenders Homeless Runaway Youth Pregnant / Parenting Youth Youth Requires Additional Assistance Youth Serious Barriers to Employment (WIA legacy)	0 0 1 0 0	
	Displaced Homemaker Offenders Homeless Runaway Youth Pregnant / Parenting Youth Youth Requires Additional Assistance Youth Serious Barriers to Employment (WIA legacy) Basic Literacy Skills Deficient	0 0 1 0 0 0	
	Displaced Homemaker Offenders Homeless Runaway Youth Pregnant / Parenting Youth Youth Requires Additional Assistance Youth Serious Barriers to Employment (WIA legacy) Basic Literacy Skills Deficient Youth in, or aged out of, Foster Care	0 0 1 0 0 0	
	Displaced Homemaker Offenders Homeless Runaway Youth Pregnant / Parenting Youth Youth Requires Additional Assistance Youth Serious Barriers to Employment (WIA legacy) Basic Literacy Skills Deficient Youth in, or aged out of, Foster Care Out of Home Placement	0 0 1 1 0 0 0 0	
	Displaced Homemaker Offenders Homeless Runaway Youth Pregnant / Parenting Youth Youth Requires Additional Assistance Youth Serious Barriers to Employment (WIA legacy) Basic Literacy Skills Deficient Youth in, or aged out of, Foster Care	0 0 1 0 0 0 0 0	
	Displaced Homemaker Offenders Homeless Runaway Youth Pregnant / Parenting Youth Youth Requires Additional Assistance Youth Serious Barriers to Employment (WIA legacy) Basic Literacy Skills Deficient Youth in, or aged out of, Foster Care Out of Home Placement	0 0 1 0 0 0 0 0 1	
	Displaced Homemaker Offenders Homeless Runaway Youth Pregnant / Parenting Youth Youth Requires Additional Assistance Youth Serious Barriers to Employment (WIA legacy) Basic Literacy Skills Deficient Youth in, or aged out of, Foster Care Out of Home Placement Eligible under Section 477 of the Social Security Act	0 0 1 1 0 0 0 0 1 1 0 0	
	Displaced Homemaker Offenders Homeless Runaway Youth Pregnant / Parenting Youth Youth Requires Additional Assistance Youth Serious Barriers to Employment (WIA legacy) Basic Literacy Skills Deficient Youth in, or aged out of, Foster Care Out of Home Placement Eligible under Section 477 of the Social Security Act American Indian/Alaskan Native	0 0 1 0 0 0 0 0 1 0 0 0 0 0	
	Displaced Homemaker Offenders Homeless Runaway Youth Pregnant / Parenting Youth Youth Requires Additional Assistance Youth Serious Barriers to Employment (WIA legacy) Basic Literacy Skills Deficient Youth in, or aged out of, Foster Care Out of Home Placement Eligible under Section 477 of the Social Security Act American Indian/Alaskan Native Hawaiian Native	0 0 0 1 0 0 0 0 1 1 0 0 0	
	Displaced Homemaker Offenders Homeless Runaway Youth Pregnant / Parenting Youth Youth Requires Additional Assistance Youth Serious Barriers to Employment (WIA legacy) Basic Literacy Skills Deficient Youth in, or aged out of, Foster Care Out of Home Placement Eligible under Section 477 of the Social Security Act American Indian/Alaskan Native Hawaiian Native Within 2 years of exhausting TANF lifetime eligibility	0 0 1 0 0 0 0 0 1 1 0 0 0 0 0 0	

Income / Public Assistance				
Low Income	17	1		
TANF	0	(
SSI	1	(
Receiving Social Security Disability Insurance Income (SSDI)	0	C		
State or Local Income-Based Public Assistance (General Assistance)	13	1		
Refugee Cash Assistance (WIA Legacy)	0	C		
Supplemental Nutrition Assistance Program (SNAP)	4	0		
Foster Child (State or Local Payments are Made)	0	0		
Youth living in the High-poverty Area	0	0		
Youth Receives or is Eligible to Receive Free or Reduced Lunch	0	0		

- Customer Group: Dislocated Worker

- Region/LWDB : Southwestern Area Workforce Development Board

- Office: NMWC - Socorro - Age Selection:: Age at Participation

l.	Participation Summary	Enrolled	Exited
Α.	Total Participants	15	0
	Participants Carried In	13	C
	New Participants	2	(
В.	Eligible Youth 5% Exception		
	Youth 5% Exception	0	(
C.	In School / Out Of School Youth (Funding Definition)		
	In School Youth	0	C
	Out Of School Youth	0	C
D.	Program Exit Information		
	Entered Unsubsidized Employment		(
	Training Related Employment		(
	Entered Military Service		C
	Entered Qualified Apprenticeship		C
	Entered Post-Secondary Education		C
	Entered Advanced Training		С
	Individuals Attained Recognized Certificate/Diploma/Degree		С
	Individuals Attained High School Diploma/GED		C
	Returned to Secondary School		C
	Exits Excluded from Performance		C
	Other Exits		C
II.	Participation Characteristics Summary	Enrolled	Exited
Α.	Gender		
	- Contract		
	Female	7	0
		7 8	
	Female		0
В.	Female Male	8	0
В.	Female Male Did not self-identify	8	C
В.	Female Male Did not self-identify Age	8	C
В.	Female Male Did not self-identify Age 14 - 18	0	C
В.	Female Male Did not self-identify Age 14 - 18 19 - 21	1 1	C C C
В.	Female Male Did not self-identify Age 14 - 18 19 - 21 22 - 24	1 1 1 2	C C C
B.	Female Male Did not self-identify Age 14 - 18 19 - 21 22 - 24 25 - 34	1 1 2 6	
В.	Female Male Did not self-identify Age 14 - 18 19 - 21 22 - 24 25 - 34 35 - 44	1 1 1 2 6 3	
В.	Female Male Did not self-identify Age 14 - 18 19 - 21 22 - 24 25 - 34 35 - 44 45 - 54	1 1 2 6 3 2	
В.	Female Male Did not self-identify Age 14 - 18 19 - 21 22 - 24 25 - 34 35 - 44 45 - 54 55 - 64 65 and older Race/Ethnicity	8 0 1 1 2 6 3 2 0	
	Female Male Did not self-identify Age 14 - 18 19 - 21 22 - 24 25 - 34 35 - 44 45 - 54 55 - 64 65 and older Race/Ethnicity Ethnicity Hispanic or Latino	8 0 1 1 2 6 3 2 0	
	Female Male Did not self-identify Age 14 - 18 19 - 21 22 - 24 25 - 34 35 - 44 45 - 54 55 - 64 65 and older Race/Ethnicity	8 0 1 1 2 6 3 2 0 0	
	Female Male Did not self-identify Age 14 - 18 19 - 21 22 - 24 25 - 34 35 - 44 45 - 54 55 - 64 65 and older Race/Ethnicity Ethnicity Hispanic or Latino	8 0 1 1 1 2 6 3 2 0 0	
	Female Male Did not self-identify Age 14 - 18 19 - 21 22 - 24 25 - 34 35 - 44 45 - 54 55 - 64 65 and older Race/Ethnicity Ethnicity Hispanic or Latino American Indian / Alaskan Native	8 0 1 1 2 6 3 2 0 0	
	Female Male Did not self-identify Age 14 - 18 19 - 21 22 - 24 25 - 34 35 - 44 45 - 54 55 - 64 65 and older Race/Ethnicity Ethnicity Hispanic or Latino American Indian / Alaskan Native Asian	8 0 1 1 1 2 6 3 2 0 0 0	
	Female Male Did not self-identify Age 14 - 18 19 - 21 22 - 24 25 - 34 35 - 44 45 - 54 55 - 64 65 and older Race/Ethnicity Ethnicity Hispanic or Latino American Indian / Alaskan Native Asian African American / Black	8 0 1 1 1 2 6 3 2 0 0 0	

	Veteran Status			
	Total Veterans	2		
	Served Less than 181 Days	0		
	Eligible Veteran	2		
	Other Eligible Person	0		
	Campaign Veteran	2		
	Disabled Veteran	1		
	Special Disabled Veteran	0		
	Recently Separated Veteran	0		
	Transitioning Service Member	0		
Ξ.	Labor Force Status			
-	Employed	2		
	Employed, but received notice of layoff or termination	0		
	Unemployed	13		
		13		
•	School Status at Participation			
	In School, High School or Less	0		
	In School, Alternative School	0		
	In School Attending Post High School	4		
	Out-of-School, High School Dropout	0		
	Out-of-School, High School Grad	11		
	Not Attending School, Within Age of Compulsory School Attendance	0		
) .	Unemployment Insurance Status			
	Eligible Claimant, Referred by WPRS	1		
	Eligible Claimant, referred by REA/RESEA	0		
	Eligible Claimant, not referred by WPRS/RESEA	9		
	E.A			
	Exhaustee	0		
-		0		
ł.	Barriers			
ł.	Barriers Disabled	0		
1.	Barriers Disabled English Language Learner	0		
1.	Barriers Disabled English Language Learner Single Parent (including single pregnant women)	0 0 3		
1.	Barriers Disabled English Language Learner Single Parent (including single pregnant women) Displaced Homemaker	0 0 3 0		
1.	Barriers Disabled English Language Learner Single Parent (including single pregnant women) Displaced Homemaker Offenders	0 0 3 0		
l.	Barriers Disabled English Language Learner Single Parent (including single pregnant women) Displaced Homemaker Offenders Homeless	0 0 3 0 0		
1.	Barriers Disabled English Language Learner Single Parent (including single pregnant women) Displaced Homemaker Offenders Homeless Runaway Youth	0 0 3 0 0 0		
1.	Barriers Disabled English Language Learner Single Parent (including single pregnant women) Displaced Homemaker Offenders Homeless Runaway Youth Pregnant / Parenting Youth	0 0 3 0 0 0 0		
1.	Barriers Disabled English Language Learner Single Parent (including single pregnant women) Displaced Homemaker Offenders Homeless Runaway Youth Pregnant / Parenting Youth Youth Requires Additional Assistance	0 0 3 0 0 0		
1.	Barriers Disabled English Language Learner Single Parent (including single pregnant women) Displaced Homemaker Offenders Homeless Runaway Youth Pregnant / Parenting Youth	0 0 3 0 0 0 0		
l.	Barriers Disabled English Language Learner Single Parent (including single pregnant women) Displaced Homemaker Offenders Homeless Runaway Youth Pregnant / Parenting Youth Youth Requires Additional Assistance	0 0 3 0 0 0 0		
1.	Barriers Disabled English Language Learner Single Parent (including single pregnant women) Displaced Homemaker Offenders Homeless Runaway Youth Pregnant / Parenting Youth Youth Requires Additional Assistance Youth Serious Barriers to Employment (WIA legacy)	0 0 3 0 0 0 0 0		
l.	Barriers Disabled English Language Learner Single Parent (including single pregnant women) Displaced Homemaker Offenders Homeless Runaway Youth Pregnant / Parenting Youth Youth Requires Additional Assistance Youth Serious Barriers to Employment (WIA legacy) Basic Literacy Skills Deficient	0 0 3 0 0 0 0 0 0 0		
1.	Barriers Disabled English Language Learner Single Parent (including single pregnant women) Displaced Homemaker Offenders Homeless Runaway Youth Pregnant / Parenting Youth Youth Requires Additional Assistance Youth Serious Barriers to Employment (WIA legacy) Basic Literacy Skills Deficient Youth in, or aged out of, Foster Care	0 0 3 0 0 0 0 0 0 0		
1.	Barriers Disabled English Language Learner Single Parent (including single pregnant women) Displaced Homemaker Offenders Homeless Runaway Youth Pregnant / Parenting Youth Youth Requires Additional Assistance Youth Serious Barriers to Employment (WIA legacy) Basic Literacy Skills Deficient Youth in, or aged out of, Foster Care Out of Home Placement	0 0 3 0 0 0 0 0 0 0 0 0		
1.	Barriers Disabled English Language Learner Single Parent (including single pregnant women) Displaced Homemaker Offenders Homeless Runaway Youth Pregnant / Parenting Youth Youth Requires Additional Assistance Youth Serious Barriers to Employment (WIA legacy) Basic Literacy Skills Deficient Youth in, or aged out of, Foster Care Out of Home Placement Eligible under Section 477 of the Social Security Act	0 0 3 0 0 0 0 0 0 0 0 0 0		
1.	Disabled English Language Learner Single Parent (including single pregnant women) Displaced Homemaker Offenders Homeless Runaway Youth Pregnant / Parenting Youth Youth Requires Additional Assistance Youth Serious Barriers to Employment (WIA legacy) Basic Literacy Skills Deficient Youth in, or aged out of, Foster Care Out of Home Placement Eligible under Section 477 of the Social Security Act American Indian/Alaskan Native Hawaiian Native	0 0 3 0 0 0 0 0 0 0 0 0 0 0 0		
1.	Disabled English Language Learner Single Parent (including single pregnant women) Displaced Homemaker Offenders Homeless Runaway Youth Pregnant / Parenting Youth Youth Requires Additional Assistance Youth Serious Barriers to Employment (WIA legacy) Basic Literacy Skills Deficient Youth in, or aged out of, Foster Care Out of Home Placement Eligible under Section 477 of the Social Security Act American Indian/Alaskan Native Hawaiian Native Within 2 years of exhausting TANF lifetime eligibility	0 0 3 0 0 0 0 0 0 0 0 0 0 0 0 0		
1.	Disabled English Language Learner Single Parent (including single pregnant women) Displaced Homemaker Offenders Homeless Runaway Youth Pregnant / Parenting Youth Youth Requires Additional Assistance Youth Serious Barriers to Employment (WIA legacy) Basic Literacy Skills Deficient Youth in, or aged out of, Foster Care Out of Home Placement Eligible under Section 477 of the Social Security Act American Indian/Alaskan Native Hawaiian Native	0 0 3 0 0 0 0 0 0 0 0 0 0 0 0		

١.	Income / Public Assistance				
	Low Income	11	(
	TANF	0	(
	SSI	0	C		
	Receiving Social Security Disability Insurance Income (SSDI)	0	C		
	State or Local Income-Based Public Assistance (General Assistance)	8	C		
	Refugee Cash Assistance (WIA Legacy)	0	C		
	Supplemental Nutrition Assistance Program (SNAP)	5	0		
	Foster Child (State or Local Payments are Made)	0	0		
	Youth living in the High-poverty Area	0	0		
	Youth Receives or is Eligible to Receive Free or Reduced Lunch	0	0		

- Customer Group: Youth
- State Region: State Region 1

- Region/LWDB : Southwestern Area Workforce Development Board

- Office: NMWC-Youth - Socorro - Age Selection:: Age at Participation

l.	Participation Summary	Enrolled	Exited
A.	Total Participants	16	4
	Participants Carried In	15	4
	New Participants	1	0
B.	Eligible Youth 5% Exception		
	Youth 5% Exception	0	0
C.	In School / Out Of School Youth (Funding Definition)		
	In School Youth	6	3
	Out Of School Youth	10	1
D.	Program Exit Information		
	Entered Unsubsidized Employment		0
	Training Related Employment		0
	Entered Military Service		0
	Entered Qualified Apprenticeship		0
	Entered Post-Secondary Education		0
	Entered Advanced Training		0
	Individuals Attained Recognized Certificate/Diploma/Degree		0
	Individuals Attained High School Diploma/GED		1
	Returned to Secondary School		0
	Exits Excluded from Performance		0
	Other Exits		4
II.	Participation Characteristics Summary	Enrolled	Exited
A.	Gender		
	Female	11	1
	Male	5	3
	Did not self-identify	0	0
В.	Age		
	14 - 18	7	4
	19 - 21	7	0
	22 - 24	2	0
ĺ		2	
1	25 - 34	0	0
	25 - 34	0	0
	25 - 34 35 - 44	0	0
	25 - 34 35 - 44 45 - 54	0 0	0 0 0 0
C.	25 - 34 35 - 44 45 - 54 55 - 64 65 and older	0 0 0	0
C.	25 - 34 35 - 44 45 - 54 55 - 64	0 0 0	0
C.	25 - 34 35 - 44 45 - 54 55 - 64 65 and older Race/Ethnicity	0 0 0 0 0 0	0 0 0
C.	25 - 34 35 - 44 45 - 54 55 - 64 65 and older Race/Ethnicity Ethnicity Hispanic or Latino	0 0 0 0 0 0	000000000000000000000000000000000000000
C.	25 - 34 35 - 44 45 - 54 55 - 64 65 and older Race/Ethnicity Ethnicity Hispanic or Latino American Indian / Alaskan Native	0 0 0 0 0 0 0 0 0 0 0 0 0 0 0 0 0 0 0 0	0 0 0 0 0
C.	25 - 34 35 - 44 45 - 54 55 - 64 65 and older Race/Ethnicity Ethnicity Hispanic or Latino American Indian / Alaskan Native Asian	0 0 0 0 0 0	0 0 0 0 0 0
C.	25 - 34 35 - 44 45 - 54 55 - 64 65 and older Race/Ethnicity Ethnicity Hispanic or Latino American Indian / Alaskan Native Asian African American / Black	0 0 0 0 0 0 0	0 0 0 0

_	V-4 04-4					
D.	Veteran Status		ı			
	Total Veterans	0				
	Served Less than 181 Days	0				
	Eligible Veteran	0				
	Other Eligible Person	0				
	Campaign Veteran	0				
	Disabled Veteran	0				
	Special Disabled Veteran	0				
	Recently Separated Veteran	0				
	Transitioning Service Member	0				
E.	Labor Force Status					
	Employed	5	i			
	Employed, but received notice of layoff or termination	0				
	Unemployed	11				
F.	School Status at Participation	<u> </u>				
•	In School, High School or Less	6				
	In School, Alternative School	0				
	In School Attending Post High School	0				
	Out-of-School, High School Dropout	1				
	Out-of-School, High School Grad	9				
	Not Attending School, Within Age of Compulsory School Attendance	0				
G.	Unemployment Insurance Status					
	Eligible Claimant, Referred by WPRS	0				
	Eligible Claimant, referred by REA/RESEA	0				
	Eligible Claimant, not referred by WPRS/RESEA	0				
	Exhaustee	0				
Н.	Barriers					
	Disabled	1				
	English Language Learner	0				
	Single Parent (including single pregnant women)	1				
	Displaced Homemaker	0				
	Offenders	1				
	Homeless	0				
	Runaway Youth	0				
	Pregnant / Parenting Youth	3				
	Youth Requires Additional Assistance	0				
	Youth Serious Barriers to Employment (WIA legacy)	0				
	Basic Literacy Skills Deficient	14				
	Youth in, or aged out of, Foster Care	0				
	Out of Home Placement	0				
	Eligible under Section 477 of the Social Security Act	0				
	American Indian/Alaskan Native	0				
	Hawaiian Native	0				
		0				
	Within 2 years of exhausting TANF lifetime eligibility	9				
	Within 2 years of exhausting TANF lifetime eligibility Facing Substantial Cultural Barriers	0				

I.	Income / Public Assistance		
	Low Income	16	4
	TANF	1	С
	SSI	0	C
	Receiving Social Security Disability Insurance Income (SSDI)	0	C
	State or Local Income-Based Public Assistance (General Assistance)	0	C
	Refugee Cash Assistance (WIA Legacy)	0	(
	Supplemental Nutrition Assistance Program (SNAP)	2	(
	Foster Child (State or Local Payments are Made)	0	C
	Youth living in the High-poverty Area	0	0
	Youth Receives or is Eligible to Receive Free or Reduced Lunch	0	0

Executive - Program Management - Title I - Workforce Development (WIOA) - Participant Summary

- Customer Group: Youth

- State Region: State Region 1

- Region/LWDB : Southwestern Area Workforce Development Board

- Office: Youth - ANSBI - Socorro - Age Selection:: Age at Participation

- Filter by Date: Active - Date Range: 1/1/2022 - 3/31/2022

l.	Participation Summary	Enrolled	Exited		
A.	Total Participants	18	1		
	Participants Carried In	14	,		
	New Participants	4	(
B.	Eligible Youth 5% Exception				
	Youth 5% Exception	0	(
	In School / Out Of School Youth (Funding Definition)				
	In School Youth	9	1		
	Out Of School Youth	9	(
D.	Program Exit Information				
	Entered Unsubsidized Employment		1		
	Training Related Employment		(
	Entered Military Service		C		
	Entered Qualified Apprenticeship		(
	Entered Post-Secondary Education		C		
	Entered Advanced Training		C		
	Individuals Attained Recognized Certificate/Diploma/Degree		1		
	Individuals Attained High School Diploma/GED		1		
	Returned to Secondary School		(
	Exits Excluded from Performance		(
	Other Exits		C		
II.	Participation Characteristics Summary	Enrolled	Exited		
A.	Gender				
	Female	11	1		
	Male	7	C		
	Did not self-identify	0	C		
В.	Age				
	14 - 18	10	1		
	19 - 21	6	(
	22 - 24	2	(
	25 - 34	0	(
	35 - 44	0	(
	45 - 54	0	(
	55 - 64	0	(
	OF and add an	0	(
	65 and older				
C.		1			
C.	65 and older Race/Ethnicity Ethnicity Hispanic or Latino	1	(
C.	Race/Ethnicity		(
C.	Race/Ethnicity Ethnicity Hispanic or Latino	1			
C.	Race/Ethnicity Ethnicity Hispanic or Latino American Indian / Alaskan Native	1 17			
C.	Race/Ethnicity Ethnicity Hispanic or Latino American Indian / Alaskan Native Asian	1 17 0	(
C.	Race/Ethnicity Ethnicity Hispanic or Latino American Indian / Alaskan Native Asian African American / Black	1 17 0 0			

D.	Veteran Status				
	Total Veterans	0			
	Served Less than 181 Days	0			
	Eligible Veteran	0			
	Other Eligible Person	0			
	Campaign Veteran	0			
	Disabled Veteran	0			
	Special Disabled Veteran	0			
	Recently Separated Veteran	0			
	Transitioning Service Member	0			
<u> </u>	Labor Force Status				
. .	Employed	0			
		0			
	Employed, but received notice of layoff or termination				
	Unemployed	18			
•	School Status at Participation				
	In School, High School or Less	9			
	In School, Alternative School	0			
	In School Attending Post High School	0			
	Out-of-School, High School Dropout	5			
	Out-of-School, High School Grad	4			
	Not Attending School, Within Age of Compulsory School Attendance	0			
3 .	Unemployment Insurance Status				
-	Eligible Claimant, Referred by WPRS	0			
	Eligible Claimant, referred by REA/RESEA	0			
	Eligible Claimant, not referred by WPRS/RESEA	0			
	Exhaustee	0			
1.					
1.	Disabled 0				
		16			
	English Language Learner				
	Single Parent (including single pregnant women)	0			
	Displaced Homemaker	0			
	Offenders	0			
	Homeless	0			
	Runaway Youth	0			
	Pregnant / Parenting Youth	0			
	Youth Requires Additional Assistance	0			
	Youth Serious Barriers to Employment (WIA legacy)	0			
	Basic Literacy Skills Deficient	18			
	Youth in, or aged out of, Foster Care	0			
	Out of Home Placement	0			
	Eligible under Section 477 of the Social Security Act	0			
	American Indian/Alaskan Native	0			
	Hawaiian Native	0			
	Within 2 years of exhausting TANF lifetime eligibility	0			
	Facing Substantial Cultural Barriers	3			
	Eligible Migrant Seasonal Farmworkers as defined in WIOA Sec 167 (i)	1			
	Meets Governor's special barriers to employment	0			

Income / Public Assistance		
Low Income	18	
TANF	0	
SSI	0	
Receiving Social Security Disability Insurance Income (SSDI)	0	
State or Local Income-Based Public Assistance (General Assistance)	0	
Refugee Cash Assistance (WIA Legacy)	0	
Supplemental Nutrition Assistance Program (SNAP)	6	
Foster Child (State or Local Payments are Made)	0	
Youth living in the High-poverty Area	15	
Youth Receives or is Eligible to Receive Free or Reduced Lunch	5	



Technical Assistance & Trainings

SOUTHWESTERN AREA WORKFORCE DEVELOPMENT BOARD

Adult & Dislocated Worker Services and Youth Services

Technical Assistance and Training

for the period of July 1, 2021 – March 31, 2022

TECHNICAL ASSISTANCE

Program	Sessions	Hours
Adult & Dislocated Worker	440	130.5
YDI Youth	173	47.75
Alamo Youth	34	10.25
ETPL	109	54.5

TRAINING

Program	Dates of Training	Training Topics
Adult & Dislocated Worker	July 8, 2021	ITA Policy
Statewide ETPL Training	July 12 & 13, 2021	Education Training Provider List

Program	Dates of Training	Training Topics
Alamo	July 28, 2021	Measurable Skill Gains
Alamo and YDI	August 18, 2021	Desk Review Training
YDI	September 21, 2021	Youth Activities Policy, ITA Policy, Work Experience Timesheets
Adult & Dislocated Worker	September 29, 2021	Training and Employment Guidance Letter 19-16 Priority Populations and Basic Skills Deficiency Activity codes
Alamo	November 1, 2021	Timesheet Training
ETPL Providers	December 2, 2021	Performance Training for Providers who Manually Enter Performance
Alamo and YDI	March 7, 2022	Credentials/Measurable Skill Gain, Activity Codes that Extend the Exit Date, Performance Data, and Participant Time & Attendance Evaluation Report and Final Invoice



Member Input



Public Comment



Next Meeting

2022

JANUARY

 S
 M
 T
 W
 T
 F
 S

 2
 3
 4
 5
 6
 7
 8

 9
 10
 11
 12
 13
 14
 15

 16
 17
 18
 19
 20
 21
 22

 23
 24
 25
 26
 27
 28
 29

 30
 31

FEBRUARY

S M Т W S Т 1 2 3 4 5 7 8 9 10 11 12 13 14 15 16 17 18 19 20 21 22 23 24 25 26 27 28

MARCH

Т W S S M 5 1 2 3 4 7 8 9 10 11 12 6 13 14 15 16 17 18 20 21 22 23 24 25 26 27 28 29 30 31

APRIL

S M T W T F S 1 2 5 6 7 8 9 3 4 10 11 12 13 14 15 16 18 19 20 21 22 23 24 25 26 27 28 29 30

MAY

S M Τ Т F S 2 3 5 1 7 10 11 12 13 14 8 9 15 16 17 18 19 20 21 22 23 24 25 26 27 28 29 30 31

JUNE

S M T W S 2 3 1 7 8 9 10 5 6 11 12 13 14 15 16 17 18 19 20 21 22 23 24 25 26 27 28 29 30

JULY

М T W Τ S 2 5 6 7 8 9 3 11 12 13 14 15 16 17 18 19 20 21 22 23 24 25 26 27 28 29 30 31

AUGUST

S M S Τ W 2 5 3 4 1 7 8 9 10 11 12 13 14 15 16 17 18 19 20 21 22 23 24 25 26 27 28 29 30 31

SEPTEMBER

 S
 M
 T
 W
 T
 F
 S

 4
 5
 6
 7
 8
 9
 10

 11
 12
 13
 14
 15
 16
 17

 18
 19
 20
 21
 22
 23
 24

 25
 26
 27
 28
 29
 30

OCTOBER

S М W Т F 1 3 5 6 7 8 2 4 10 11 12 13 14 15 16 17 18 19 20 21 22 23 24 25 26 27 28 29 30 31

NOVEMBER

 S
 M
 T
 W
 T
 F
 S

 6
 7
 8
 9
 10
 11
 12

 13
 14
 15
 16
 17
 18
 19

 20
 21
 22
 23
 24
 25
 26

 27
 28
 29
 30
 4
 5

DECEMBER

S М Т S 1 2 3 5 8 9 6 7 4 11 12 13 14 15 16 17 18 19 20 21 22 23 24 25 26 27 28 29 30 31



Meeting Adjourned Thank You for Attending Have a great day!